Town of Raymond 2018/2019 Budget Presentation



Table of Contents

Letter from Town Manager	4
Mill Rate History	5
Local Valuation	6
Mill Rate Estimate	7
Budget Summary	8
Revenue	9
Unassigned Fund Balance	11
Excise Taxes Year Over Year	12
Expenses	
Administration	13
Compensation & Training	14
Assessors	15
Code Enforcement	16
Town Hall	17
Technology	18
Community Development	19
Fire Department	20
Animal Control	21
Public Works	22
Solid Waste	23
Snowplowing	24
Cemeteries	25
Recreation	26
Raymond Village Library	27
Tax Increment Finance	28
General Assistance	29
RSU	30
Employee Benefits	31
Insurance	32
County Tax	33
Debt Service	34
Capital Improvements	35
CIP Carryover & 2018 Budget	36
Letter from Town Clerk	37
Letter from Fire Chief	38
Raymond Fire Rescue CIP	40
Letter from Animal Refuge League with Statistics	41
Letter from Public Works Department	43
Employee Insurance Benefits Calculation	44
Workers Comp Calculation	45
Insurance Calculation	46

Agency submissions included in the budget	
Regional Transportation Program	48
American Legion Post 155	53
Raymond Baseball	54
Raymond Rattlers	56
Raymond Rec (Agawam Mowing)	57
Raymond Village Library	59
Raymond Historical Society	76
Raymond Waterways Protective Association	77
Hawthorne House	78
Agency submissions not included in the budget	
Health Equity Alliance	81
GPCOG	84
American Red Cross	87
Southern Maine Agency on Aging	92
Maine Public	96
Greater Bridgton Lakes Region Chamber of Commerce	98



401 Webbs Mills Road Raymond, Maine 04071 (207) 655-4742

February 8, 2018

To the Board of Selectmen and the Members of the Budget-Finance Committee:

I am pleased to transmit the Town Manager's proposed Municipal Budget for the fiscal year July 1, 2018 to June 30, 2019.

In developing the budget, all Selectboard budgetary priorities expressed at the November 14, 2017 meeting were successfully addressed. This submission is consistent with the guideline of a core services driven budget. All budget areas were thoroughly reviewed by the Town Manager and the Finance Director and then discussed in detail with involved staff. In this budget, the ongoing commitment to capital road improvement and maintenance continues with a modest increase. Through the use of a reduced level of undesignated fund balance from last fiscal year, anticipated increased valuation, and the retirement of significant debt, the municipal portion of the tax rate will be slightly lowered.

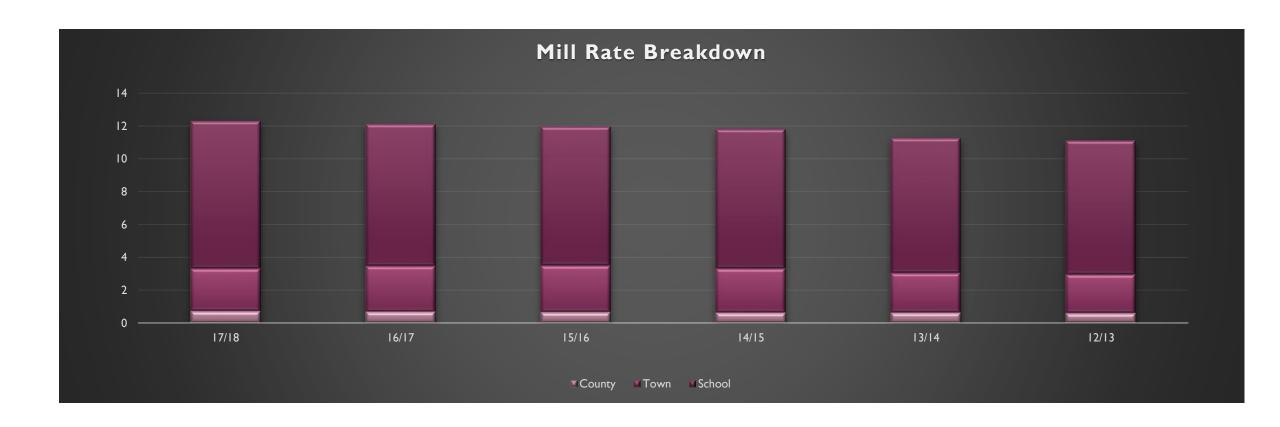
During the first review meeting on February 27, 2018 at the Broadcast Studio at 6:30 p.m.; I will discuss the changes and factors that are comprised within this budget in more detail. If I can provide any additional information between now and then please do not hesitate to contact me.

I would like to thank Department Heads and staff for their assistance in the preparation of this document.

Respectfully submitted,

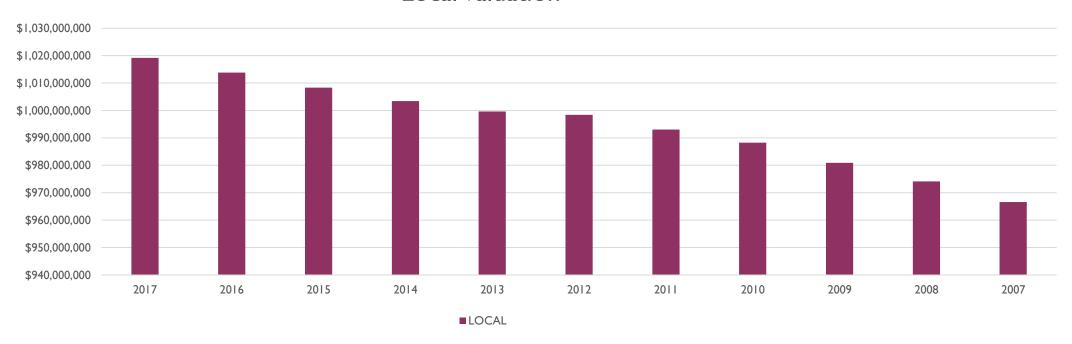
Don Willard

Town Manager



Mill Rate History

Local Valuation



LOCAL VALUATION 2007 2017

Town of Raymond Mil Rate Estimate 2018/2019 Budget

	2017/2018 estimate	2017/2018 actual	2016/2017 actual	2015/2016 actual	2014/2015 actual	2013/2014 actual	2012/2013 actual
Valuation	1,025,162,300 **	1,019,162,300	1,013,793,200	1,008,340,200	1,003,399,500	999,656,500	998,406,400
Assessments:							
County Tax	727,076 **	727,076	676,263	647,964	617,503	627,814	589,109
Municipal Appropriation	4,443,755	4,427,586	4,219,817	4,135,194	4,376,507	4,325,612	3,693,710
TIF District	195,939	195,939	206,512	224,335	218,013	203,506	199,556
School/ Education	9,172,708 **	9,172,708	8,746,622	8,523,010	8,530,676	8,202,640	8,151,520
Overlay	25,000	1,613	33,879	16,790	30,674	34,681	27,081
Total Assessment	14,564,478	14,524,922	13,883,093	13,547,293	13,773,373	13,394,253	12,660,976
Deductions:							
State Revenue Sharing	132,500	132,494	134,579	130,470	130,470	195,000	205,000
Homestead/BETE Exemptions	185,000	159,447	109,342	79,997	79,789	67,307	70,039
Revenue	1,726,596	1,697,284	1,380,000	1,287,150	1,723,000	1,885,800	1,303,626
Total Deductions	2,044,096	1,989,225	1,623,921	1,497,617	1,933,259	2,148,107	1,578,665
Net Assessment	12,520,382	12,535,696	12,259,172	12,049,676	11,840,114	11,246,146	11,082,311
Mill Rate	12.21 **	12.30	12.09	11.95	11.80	11.25	11.10
Tax \$150,000 Home	1,832	1,845	1,814	1,793	1,770	1,688	1,665
Tax \$250,000 Home	3,053	3,075	3,023	2,988	2,950	2,813	2,775
Tax \$350,000 Home	4,275	4,305	4,232	4,183	4,130	3,938	3,885
Est. Mill Rate:							
County	0.71	0.71	0.67	0.64	0.62	0.63	0.59
Town	2.56	2.59	2.80	2.85	2.68	2.42	2.35
School	8.95	9.00	8.63	8.45	8.50	8.21	8.16
	12.21	12.30	12.09	11.95	11.80	11.25	11.10
Percentage increase from prior year	-0.71%	1.72%	1.19%	1.27%	4.89%	1.35%	
Value of one mill	1,025,162						

*** ESTIMATE ONLY

Town of Raymond 2018/2019 Budget Summary Expenses

	Change %	Change \$	18/19 Budget	17/18 Budget	16/17 Budget	15/16 Budget	16/17 Actual	15/16 Actual
1000 ADMINISTRATION	-4.88%	(24,162)	470,852	495,014	470,926	447,915	478,993	441,075
1100 EMPLOYEE COMP & TRAINING	-44.40%	, , ,		65,500	15,841	, -	10,116	-
1250 ASSESSING	27.43%	15,831	73,540	57,709	56,261	52,379	55,695	54,012
1500 CODE ENFORCEMENT	-13.35%	(14,472)	93,900	108,372	102,900	100,459	93,998	104,840
2000 TOWN HALL	-7.60%	(1,795)	21,820	23,615	23,615	18,885	10,499	16,199
5500 TECHNOLOGY	-2.71%	(5,000)	179,271	184,271	184,271	184,271	198,195	183,238
5750 COMMUNITY DEVELOPMENT	-80.08%	(38,816)	9,656	48,472	46,488	51,651	33,872	32,904
6000 FIRE DEPARTMENT	3.21%	24,125	776,710	752,585	684,221	666,477	689,985	661,819
6100 ANIMAL CONTROL	-0.48%	(93)	19,229	19,322	20,222	20,222	17,447	13,954
6200 STREET LIGHTS	0.00%	-	-	-	21,816	21,816	21,796	20,906
8100 PUBLIC WORKS	3.50%	14,142	417,854	403,712	404,170	400,798	408,591	423,575
8200 SOLID WASTE	2.55%	8,246	332,008	323,762	316,262	314,742	337,702	314,380
8300 PLOWING CONTRACT	5.86%	16,440	296,840	280,400	286,620	286,620	264,579	245,511
1200 CEMETERIES	-10.28%	(4,048)	35,345	39,393	27,164	20,048	24,294	20,014
1250 RECREATION	12.29%	2,079	19,000	16,921	15,788	14,338	11,775	13,740
1275 RAYMOND VILLAGE LIBRARY	0.00%	-	60,500	60,500	56,500	55,500	56,015	55,072
5500 GENERAL ASSISTANCE	33.33%	2,000	8,000	6,000	6,000	6,000	8,575	18,413
4000 EMPLOYEE BENEFITS	3.33%	14,040	435,220	421,180	417,521	490,187	356,924	443,038
4100 INSURANCE	10.03%	6,214	68,191	61,977	85,459		90,201	
1550 DEBT SERVICE	-25.46%	(112,481)	329,400	441,881	451,772	460,137	451,772	461,937
1500 CIP	23.18%	143,000	760,000	617,000	535,000	526,749	535,000	526,749
	0.37%	16,169	4,443,755	4,427,586	4,228,817	4,139,194	4,156,025	4,051,376
9000 TIF	15.70%	34,110	251,412	217,302	189,986	226,346	174,866	224,335

Town of Raymond 2018/2019 Budget

Revenue

				Man Req vs"	Man Req vs	
	2018	2018	2019	Curr Bud	Curr Bud	
	Budget	YTD	Manager	Change \$	Change %	
Dept: 10 General Government						
3110 Property Taxes	0.00	-5,040.54	0.00	0.00	.00%	
3121 Auto Excise Taxes	910,000.00	588,597.45	980,000.00	70,000.00	7.69%	continuing annual increases
3122 Boat Excise Taxes	0.00	2,813.80	0.00	0.00	.00%	breaking out line item
3131 Interest on Taxes	35,000.00	28,699.10	40,000.00	5,000.00	14.29%	adjusting to history
3132 Lien Charges	11,000.00	6,194.03	9,000.00	-2,000.00	-18.18%	adjusting to actual
3133 Payment in lieu of taxes	0.00	5,000.00	5,000.00	5,000.00	100.00%	
3201 State Revenue Sharing	132,655.00	81,983.15	132,500.00	-155.00	12%	to latest forecast
3202 Local Road Assistance	51,368.00	52,188.00	51,000.00	-368.00	72%	based on last year
3203 Tree Growth Reim	8,745.00	8,254.87	8,200.00	-545.00	-6.23%	
3204 Veterans Exemption	3,000.00	0.00	3,000.00	0.00	.00%	
3205 Snowmobile reimbursement	2,200.00	2,105.16	2,100.00	-100.00	-4.55%	
3206 General Assistance Reimburse	0.00	1,272.20	5,600.00	5,600.00	100.00%	70% of expected expenses
3207 Homestead Exemption	148,200.00	89,843.00	150,000.00	1,800.00	1.21%	per Assessor estimate
3208 BETE/BETR Reimbursement	11,000.00	38,907.00	35,000.00	24,000.00	218.18%	per Assessor estimate
3310 CEO/Planning Fees	85,000.00	56,146.04	72,000.00	-13,000.00	-15.29%	adjusting downward
3311 Municipal Fees	20,000.00	10,899.52	20,000.00	0.00	.00%	
3312 Vital Statistic Fees	3,500.00	2,132.80	3,500.00	0.00	.00%	
3313 Cable Franchise Fees	37,000.00	20,999.18	38,000.00	1,000.00	2.70%	based on collections
3314 Cemetery Plot Sales	0.00	5,400.00	0.00	0.00	.00%	
3316 Parking Tickets	0.00	320.00	500.00	500.00	100.00%	breaking line out
3461 Public Safety Income	15,000.00	15,000.00	15,000.00	0.00	.00%	per chief
3462 Rescue/Fire Collections	150,000.00	102,041.05	170,000.00	20,000.00	13.33%	based on last year collections
3463 Animal Control Revenue	4,000.00	837.00	2,000.00	-2,000.00	-50.00%	prior year surplus used up
3491 Solid Waste/Bag Tags	100.00	174.00	200.00	100.00	100.00%	
3501 Investment Income	5,000.00	8,072.60	10,000.00	5,000.00	100.00%	increasing rates, additional investing
3601 Miscellaneous Income	33,000.00	87,455.76	33,000.00	0.00	.00%	rebates and TAP sales
4101 Perpetual Care Income	4,000.00	0.00	4,000.00	0.00	.00%	annual trust fund transfer

Raymond 2:10 PM

Town of Raymond 2018/2019 Budget

02/09/2018 Page 2

Revenue

				Man Req vs"	Man Req vs	
	2018	2018	2019	Curr Bud	Curr Bud	
	Budget	YTD	Manager	Change \$	Change %	
Dept: 10 General Government CONT'D						
4102 Luther Gulick Contributions	3,000.00	0.00	2,000.00	-1,000.00	-33.33%	prior level not sustainable
4103 Use of Fund Balance	270,000.00	0.00	200,000.00	-70,000.00	-25.93%	
4104 Use of TIF Reserve	9,790.00	0.00	56,563.00	46,773.00	477.76%	calculation included
4105 Health Insurance Reserve	20,000.00	0.00	52,496.00	32,496.00	162.48%	calculation included
4106 Sign Reserve	14,371.00	0.00	0.00	-14,371.00	-100.00%	
4107 Sign Donations	12,000.00	0.00	0.00	-12,000.00	-100.00%	
Revenue Totals:	1,998,929.00	1,210,295.17	2,100,659.00	101,730.00	5.09%	

Calculation of Excess Unassigned Fund Balance

Balance June 30, 2016	\$	2,402,779
		208,990
Subtotal		2,611,769
15% of 15/16 commitment		(1,807,451)
Excess		804,318
Used to reduce 17/18 Commitment Carry over of medical insurance Remaining excess	\$	(270,000) (52,018) 482,300
Subtotal	\$	2,611,769
Used to reduce 17/18 commitment health insurance Balance June 30, 2017	\$	(270,000) (52,018) 2,289,751
	<u> </u>	=,===,: ==

Excise	taxes	vear	over	vear

															DIFF FR	
	2017-2018	2016-2017		2014-2015	2013-2014	2012-2013	2011-2012	2010-2011	2009-2010	2008-2009	2007-2008	2006-2007	2005-2006	2004-2005	LAST YR	Monthly average
JUL	84,579.97	76,161.87	88,286.81	78,258.42	70,586.34	71,669.48	68,874.21	73,102.69	69,386.99	78,998.37	73,748.18	72,409.26	67,701.73	75,915.94	8,418.10	74,977.16
AUG	100,900.85	86,742.45	66,646.81	82,349.02	74,463.00	74,372.61	60,213.25	67,222.22	71,975.69	72,129.50	68,013.04	82,118.20	72,421.98	70,817.94	14,158.40	75,027.61
SEP	91,495.40	95,376.56	84,658.84	68,350.41	66,226.73	61,634.40	64,902.17	71,588.03	69,322.53	72,982.30	70,907.90	72,339.78	75,534.82	82,638.75	-3,881.16	74,854.19
OCT	77,515.32	81,325.29	83,697.53	79,532.64	83,127.27	67,597.67	62,773.90	66,987.77	62,588.02	56,915.57	63,506.76	70,327.93	68,366.76	71,213.42	-3,809.97	71,105.42
NOV	86,974.16	65,078.43	58,700.69	48,656.78	44,874.62	51,259.05	57,788.79	40,322.53	37,633.68	45,411.50	49,661.30	44,025.19	58,998.97	50,269.12	21,895.73	52,832.49
DEC	76,769.35	64,727.71	63,911.96	57,015.92	51,227.28	43,302.04	41,047.74	42,171.17	49,071.97	42,429.77	44,676.48	41,503.58	47,942.62	55,002.75	12,041.64	51,485.74
JAN	62,964.60	67,725.49	60,304.11	55,272.76	53,052.87	57,447.00	47,817.24	45,784.09	47,709.09	45,342.93	51,131.25	56,283.46	53,114.25	54,780.63	-4,760.89	54,194.98
FEB		57,105.60	47,250.56	48,571.93	52,996.99	45,344.92	53,352.75	35,568.35	38,061.16	42,143.05	47,184.62	49,732.65	55,843.90	51,339.53	0.00	44,606.86
MAR		76,188.57	82,623.38	65,726.31	53,328.06	72,206.38	57,266.54	60,501.22	57,242.46	52,682.82	52,794.64	59,934.86	67,616.28	48,602.24	0.00	57,622.41
APR		92,214.51	99,013.64	86,425.63	82,897.56	71,400.41	68,112.26	71,243.34	70,124.48	67,480.00	74,724.40	65,270.03	83,786.22	85,306.26	0.00	72,714.20
MAY		114,434.57	99,931.72	89,934.67	100,252.82	96,881.53	91,542.96	78,208.90	75,294.21	87,083.35	99,031.46	105,344.51	76,090.04	90,893.52	0.00	86,066.02
JUN		111,264.81	83,412.05	94,362.27	76,768.77	78,822.22	63,639.69	69,892.46	65,259.92	65,969.41	71,203.07	81,772.03	85,379.59	71,113.28	0.00	72,775.68
TOTAL	581,199.65	988,345.86	918,438.10	854,456.76	809,802.31	791,937.71	737,331.50	722,592.77	713,670.20	729,568.57	766,583.10	801,061.48	812,797.16	807,893.38	44,061.85	788,262.75
BUDGETED	910,000	840,000	780,000	780,000	740,000	720,000	720,000	730,000	780,000	800,000	816,839	850,000	850,000	730,000		
% BUDGET	64%	118%	118%	110%	109%	110%	102%	99%	91%	91%	94%	94%	96%	111%		
chg fr last yr	-407,146	69,908	63,981	44,654.45	17,864.60	54,606.21	14,738.73	8,922.57	-15,898.37	-37,014.53	62,519.05	-11,735.68	4,903.78	11170		
%chg fr last yr	-407,140	8%	7%	6%	2%	7%	14,730.73	1%	-13,696.37	-57,014.33	-4%	-11,735.06	1%			
Mthly Avg	48,433	82,362	76,537	71,205	67,484	65,995	61,444	60,216	59,473	60,797	63,882	66,755	67,733	67,324		65,688.56
with the AVG	40,433	02,302	16,531	71,205	07,404	00,990	01,444	00,210	59,473	00,797	03,002	00,733	07,733	07,324		05,000.50

Town of Raymond 2018/2019 Budget

02/09/2018 Page 1

	2018 Budget	2018 YTD	2019 Manager	Man Req vs" Curr Bud Change \$	Man Req vs Curr Bud Change %	
Dept/Div: 10-1000 General Government /	/ Administration					
1000 Salaries	360,134.00	194,444.94	360,134.00	0.00	.00%	budget with no increase, last years merit 9,050
3005 Contract Fees & Services	49,775.00	40,649.47	18,220.00	-31,555.00	-63.40%	last year included TRIO implementation
3120 Legal/Audit	36,200.00	19,937.00	36,200.00	0.00	.00%	
3135 Rescue Billing	12,000.00	4,814.03	14,000.00	2,000.00	16.67%	projecting increased revenue
3205 Registry of Deeds	5,700.00	999.00	5,000.00	-700.00	-12.28%	reduce to expected
3230 Travel & Training	11,000.00	6,153.93	11,500.00	500.00	4.55%	increasing based on history
3235 Dues & Publications	1,516.00	463.67	1,500.00	-16.00	-1.06%	rounded
3240 Advertising	5,000.00	1,631.00	5,000.00	0.00	.00%	based on last year actual
6005 Supplies General	4,000.00	2,014.74	4,600.00	600.00	15.00%	combined supplies & equip
6030 Elections	4,839.00	2,165.43	4,698.00	-141.00	-2.91%	per clerk
6031 Postage	6,000.00	2,032.81	6,000.00	0.00	.00%	reduced to actual
6032 Printing	2,800.00	0.00	2,000.00	-800.00	-28.57%	reduced based on last year
7015 Phone	4,500.00	1,786.58	2,000.00	-2,500.00	-55.56%	cell, land, VOIP reconfigured this year
9005 Equipment	600.00	276.62	0.00	-600.00	-100.00%	combined with supplies
1000 - Administration	504,064.00	277,369.22	470,852.00	-33,212.00	-6.59%	

Town of Raymond 2018/2019 Budget

02/09/2018 Page 2

					Man Req vs"	Man Req vs	
		2018	2018	2019	Curr Bud	Curr Bud	
		Budget	YTD	Manager	Change \$	Change %	
Dept/Div: 10-1100	General Government / C	Compensation & Tra	nining				
1000 Salaries		29,081.00	0.00	26,419.00	-2,662.00	-9.15%	requesting to carryover & replenish to 55,500.00
3230 Travel & Tra	nining	10,000.00	7,500.00	10,000.00	0.00	.00%	
	1100 - Compensation & Training	39,081.00	7,500.00	36,419.00	-2,662.00	-6.81%	

Town of Raymond 2018/2019 Budget

02/09/2018 Page 3

				Man Req vs"	Man Req vs	
	2018	2018	2019	Curr Bud	Curr Bud	
	Budget	YTD	Manager	Change \$	Change %	
Dept/Div: 10-1250 General Government / As	sessors					
1000 Salaries	14,768.00	4,302.38	14,560.00	-208.00	-1.41%	budget with no increase
3101 Assessing	30,000.00	14,500.00	31,150.00	1,150.00	3.83%	new three year contract
3205 Registry of Deeds	1,200.00	371.00	1,200.00	0.00	.00%	
3210 Software General	10,665.00	8,445.00	24,930.00	14,265.00	133.76%	mandatory software upgrade
3230 Travel & Training	600.00	172.00	600.00	0.00	.00%	
6005 Supplies General	1,100.00	356.08	1,100.00	0.00	.00%	
1250 - Assessors	58,333.00	28,146.46	73,540.00	15,207.00	26.07%	

Town of Raymond 2018/2019 Budget

02/09/2018 Page 4

					Man Req vs"	Man Req vs	
		2018	2018	2019	Curr Bud	Curr Bud	
		Budget	YTD	Manager	Change \$	Change %	
Dept/Div: 10-1500	General Government	/ Code Enforcement					
1000 Salaries		95,252.00	56,783.66	80,200.00	-15,052.00	-15.80%	staff change
3210 Software Ger	neral	5,000.00	0.00	5,000.00	0.00	.00%	
3230 Travel & Trai	ning	2,500.00	110.00	1,500.00	-1,000.00	-40.00%	reduced to actual
6005 Supplies Gen	eral	1,000.00	781.24	1,800.00	800.00	80.00%	to actual
6020 Gas/Diesel		4,000.00	970.71	4,000.00	0.00	.00%	
7015 Phone		1,400.00	671.01	1,400.00	0.00	.00%	
	1500 - Code Enforcement	109,152.00	59,316.62	93,900.00	-15,252.00	-13.97%	

Town of Raymond 2018/2019 Budget

02/09/2018 Page 5

				Man Req vs"	Man Req vs	
	2018	2018	2019	Curr Bud	Curr Bud	
	Budget	YTD	Manager	Change \$	Change %	
Dept/Div: 10-2000 General Government /	Town Hall					
1000 Salaries	0.00	0.00	7,000.00	7,000.00	100.00%	cleaning twice weekly
3005 Contract Fees & Services	1,075.00	3,721.75	1,200.00	125.00	11.63%	security system, fire extinguisher inspection
4005 Building Maintenance	9,020.00	941.60	2,000.00	-7,020.00	-77.83%	minor repairs, septic, plumbing
5005 Equipment Rental	1,900.00	0.00	0.00	-1,900.00	-100.00%	not needed
6005 Supplies General	1,200.00	342.21	1,200.00	0.00	.00%	paper towels, bathroom tissue, cleaning supplies
7005 Heating	1,920.00	633.12	1,920.00	0.00	.00%	
7025 Utilities	8,500.00	3,439.11	8,500.00	0.00	.00%	
2000 - Town Hall	23,615.00	9,077.79	21,820.00	-1,795.00	-7.60%	

Town of Raymond 2018/2019 Budget

02/09/2018 Page 6

				Man Req vs"	Man Req vs	
	2018	2018	2019	Curr Bud	Curr Bud	
	Budget	YTD	Manager	Change \$	Change %	
Dept/Div: 10-5500 General Government / T	echnology					
1000 Salaries	15,506.00	746.25	10,506.00	-5,000.00	-32.25%	Videographer based on use
3005 Contract Fees & Services	13,400.00	7,095.90	13,400.00	0.00	.00%	
3115 IT Management	80,000.00	53,331.46	80,000.00	0.00	.00%	
3211 Software Departments	10,600.00	2,537.52	10,600.00	0.00	.00%	
3215 Software Network	5,200.00	2,234.46	5,200.00	0.00	.00%	
3220 Software Servers	16,365.00	8,463.92	16,365.00	0.00	.00%	
3225 Department Network	600.00	0.00	600.00	0.00	.00%	
6050 Broadcasting expenses	19,000.00	15,340.69	19,000.00	0.00	.00%	
9050 Hardware Department	9,600.00	9,524.58	9,600.00	0.00	.00%	
9051 Hardware Network	2,000.00	3,024.20	2,000.00	0.00	.00%	
9052 Hardware Server	12,000.00	10,926.44	12,000.00	0.00	.00%	
5500 - Technology	184,271.00	113,225.42	179,271.00	-5,000.00	-2.71%	

Town of Raymond 2018/2019 Budget

02/09/2018 Page 7

					Man Req vs"	Man Req vs	
		2018	2018	2019	Curr Bud	Curr Bud	
		Budget	YTD	Manager	Change \$	Change %	
Dept/Div: 10-5750 Ge	eneral Government / Co	mmunity Develop	ment				
1000 Salaries		7,072.00	3,920.00	0.00	-7,072.00	-100.00%	department moved to TIF
3125 Ordinance Upda	ates	5,000.00	0.00	0.00	-5,000.00	-100.00%	
3130 Planning Service	es	26,500.00	14,069.53	0.00	-26,500.00	-100.00%	
3240 Advertising		2,000.00	828.00	0.00	-2,000.00	-100.00%	
3325 Lake Region Bu	IS	7,000.00	3,500.00	9,656.00	2,656.00	37.94%	per agency request
3350 Naples Casco R	aymond 155	400.00	0.00	0.00	-400.00	-100.00%	request included in cemeteries
6005 Supplies Genera	al	500.00	145.86	0.00	-500.00	-100.00%	
	5750 - Community Development	48,472.00	22,463.39	9,656.00	-38,816.00	-80.08%	

Town of Raymond 2018/2019 Budget

				Man Req vs"	Man Req vs	
	2018	2018	2019	Curr Bud	Curr Bud	
	Budget	YTD	Manager	Change \$	Change %	
Dept/Div: 20-6000 Public Safety / Fire De	epartment					
1000 Salaries	514,300.00	267,879.95	516,907.00	2,607.00	.51%	merit pool adjustment was 10,000, on call hours increase
3005 Contract Fees & Services	6,350.00	2,533.05	9,000.00	2,650.00	41.73%	align to actual
3105 Dispatch Services	33,741.00	0.00	34,753.00	1,012.00	3.00%	3% increase
3175 Health & Safety	10,000.00	1,656.07	11,500.00	1,500.00	15.00%	increase fit for duty testing
3230 Travel & Training	14,000.00	3,678.14	14,000.00	0.00	.00%	
3235 Dues & Publications	1,600.00	1,715.00	1,500.00	-100.00	-6.25%	subscriptions online & trade journals
4005 Building Maintenance	21,400.00	10,997.10	21,400.00	0.00	.00%	
4020 Vehicle Maintenance	36,000.00	14,957.95	37,000.00	1,000.00	2.78%	repairs, pump testing ladders cert, diesel services
4060 FF Equip R&M	5,550.00	5,646.01	5,550.00	0.00	.00%	handheld equipment
4065 Radio Repair & Replacement	10,709.00	1,151.44	10,700.00	-9.00	08%	batteries, pagers portables and mobiles
6015 Uniforms/Clothing	5,200.00	626.30	5,500.00	300.00	5.77%	new members
6020 Gas/Diesel	12,450.00	7,502.89	13,000.00	550.00	4.42%	increase to reflect actual
6061 SCBA/Air Packs	4,800.00	249.55	4,800.00	0.00	.00%	testing, repairs, batteries
6062 Fire Prevention	1,300.00	1,513.83	1,600.00	300.00	23.08%	reflects increased costs of materials
6063 Supplies-Operations	17,000.00	6,869.39	17,000.00	0.00	.00%	
6064 Supplies-RX	15,000.00	4,717.02	15,000.00	0.00	.00%	meds & medical supplies
6065 Turnout Gear/Equipment	10,200.00	1,903.73	12,000.00	1,800.00	17.65%	\$2000 per set, ten year life
7005 Heating	9,975.00	3,154.26	10,500.00	525.00	5.26%	adjusted to reflect actual
7025 Utilities	25,010.00	13,010.52	27,000.00	1,990.00	7.96%	anticipated CMP increases
9005 Equipment	8,000.00	2,693.63	8,000.00	0.00	.00%	valves, appliances, bulk foam purchases
6000 - Fire Department	762,585.00	352,455.83	776,710.00	14,125.00	1.85%	

Town of Raymond 2018/2019 Budget

02/09/2018 Page 9

				Man Req vs"	Man Req vs	
	2018	2018	2019	Curr Bud	Curr Bud	
	Budget	YTD	Manager	Change \$	Change %	
Dept/Div: 20-6100 Public Safety / Animal	Control					
1000 Salaries	7,900.00	4,816.39	10,998.00	3,098.00	39.22%	increased hours, new deputy
3005 Contract Fees & Services	6,211.00	4,657.80	6,210.00	-1.00	02%	Animal refuge league contract
3230 Travel & Training	5,211.00	1,523.38	2,021.00	-3,190.00	-61.22%	estimate
6100 - Animal Control	19,322.00	10,997.57	19,229.00	-93.00	48%	

Town of Raymond 2018/2019 Budget

02/09/2018 Page 10

	2018 Budget	2018 YTD	2019 Manager	Man Req vs" Curr Bud Change \$	Man Req vs Curr Bud Change %	
Dept/Div: 30-8100 Public Works / PW						
1000 Salaries	268,793.00	143,880.75	265,675.00	-3,118.00	-1.16%	merit pool increase 6,000, increased overtime
3005 Contract Fees & Services	6,000.00	9,928.04	6,000.00	0.00	.00%	•
3145 Road Striping	19,554.00	19,429.34	19,554.00	0.00	.00%	
3150 Roadside Mowing	4,300.00	825.00	4,900.00	600.00	13.95%	
3230 Travel & Training	400.00	0.00	1,000.00	600.00	150.00%	
4005 Building Maintenance	7,100.00	990.00	7,100.00	0.00	.00%	
4015 Equipment Maintenance	39,625.00	17,282.84	39,625.00	0.00	.00%	
4080 District 1 Building Maintenanc	5,000.00	4,897.71	5,000.00	0.00	.00%	
5005 Equipment Rental	2,500.00	1,152.00	2,500.00	0.00	.00%	
6005 Supplies General	3,500.00	814.93	3,500.00	0.00	.00%	
6010 Suppies Materials	15,000.00	7,600.33	15,000.00	0.00	.00%	
6020 Gas/Diesel	23,905.00	13,759.74	30,000.00	6,095.00	25.50%	estimated increase
6081 Shop/Safety Equip	4,500.00	1,536.04	4,500.00	0.00	.00%	
6082 Street Signs	5,500.00	374.60	5,500.00	0.00	.00%	
7025 Utilities	4,000.00	4,495.96	8,000.00	4,000.00	100.00%	adjusted for actual, elect, heating, cell phones
8100 - PW	409,677.00	226,967.28	417,854.00	8,177.00	2.00%	

Town of Raymond 2018/2019 Budget

02/09/2018 Page 11

				Man Req vs"	Man Req vs	
	2018	2018	2019	Curr Bud	Curr Bud	
	Budget	YTD	Manager	Change \$	Change %	
Dept/Div: 30-8200 Public Works / Solid Wast	e					
3140 Recycling Pick up & Hauling	131,131.00	63,689.88	133,754.00	2,623.00	2.00%	2nd yr of extension not to exceed 2%
3160 Trash Pickup	131,131.00	63,689.88	133,754.00	2,623.00	2.00%	
3170 Trash Tipping	61,500.00	38,157.47	64,500.00	3,000.00	4.88%	\$41.00/ton based on calendar 2017 tonnage
8200 - Solid Waste	323,762.00	165,537.23	332,008.00	8,246.00	2.55%	

Town of Raymond 2018/2019 Budget

02/09/2018 Page 12

				Man Req vs"	Man Req vs	
	2018	2018	2019	Curr Bud	Curr Bud	
	Budget	YTD	Manager	Change \$	Change %	
Dept/Div: 30-8300 Public Works / Snow						
3155 Snow Plowing	179,200.00	35,840.00	184,000.00	4,800.00	2.68%	3rd and final year of contract
6083 Road Salt	60,000.00	32,916.20	71,640.00	11,640.00	19.40%	increased to 1200 tons 59.70
6084 Winter Sand	41,200.00	16,240.00	41,200.00	0.00	.00%	
8300 - Snow	280,400.00	84,996.20	296,840.00	16,440.00	5.86%	

Town of Raymond 2018/2019 Budget

02/09/2018 Page 13

				Man Req vs"	Man Req vs	
	2018	2018	2019	Curr Bud	Curr Bud	
	Budget	YTD	Manager	Change \$	Change %	
Dept/Div: 40-1200 Public Services / Cemeter	ies					
3005 Contract Fees & Services	22,308.00	11,259.48	29,800.00	7,492.00	33.58%	increase in contract
3210 Software General	4,385.00	0.00	845.00	-3,540.00	-80.73%	annual fee
4010 Repairs & Maintenance	2,700.00	2,131.65	4,700.00	2,000.00	74.07%	increase stone cleaning.
9070 Land Improvements	10,000.00	2,000.00	0.00	-10,000.00	-100.00%	no additional expansion
1200 - Cemeteries	39,393.00	15,391.13	35,345.00	-4,048.00	-10.28%	

Town of Raymond 2018/2019 Budget

02/09/2018 Page 14

				Man Req vs"	Man Req vs	
	2018	2018	2019	Curr Bud	Curr Bud	
	Budget	YTD	Manager	Change \$	Change %	
Dept/Div: 40-1210 Public Services / Recreatio	n					
3005 Contract Fees & Services	8,821.00	4,243.99	10,500.00	1,679.00	19.03%	mowing, porta potties
3315 Raymond Baseball	2,000.00	0.00	2,000.00	0.00	.00%	agency request
3320 Raymond Rattlers	1,600.00	0.00	2,000.00	400.00	25.00%	agency request
3345 Agawam Mowing	2,000.00	2,000.00	2,000.00	0.00	.00%	agency request
6005 Supplies General	2,500.00	378.39	2,500.00	0.00	.00%	
1210 - Recreation	16,921.00	6,622.38	19,000.00	2,079.00	12.29%	

Town of Raymond 2018/2019 Budget

02/09/2018 Page 15

				Man Req vs"	Man Req vs	
	2018	2018	2019	Curr Bud	Curr Bud	
	Budget	YTD	Manager	Change \$	Change %	
Dept/Div: 40-1275 Public Services / Ra	aymond Village Library					
3310 Raymond Village Library	60,000.00	30,000.00	60,000.00	0.00	.00%	agency request
4005 Building Maintenance	500.00	0.00	500.00	0.00	.00%	
1275 - Raymond Village Library	60,500.00	30,000.00	60,500.00	0.00	.00%	

Town of Raymond 2018/2019 Budget

				Man Req vs"	Man Req vs	
	2018	2018	2019	Curr Bud	Curr Bud	
	Budget	YTD	Manager	Change \$	Change %	
Dept/Div: 42-9000 Tax Increment Finar	nce / TIF					
1000 Salaries	0.00	0.00	7,280.00	7,280.00	100.00%	from community development
3110 Mapping & GIS	25,000.00	4,708.35	15,000.00	-10,000.00	-40.00%	decreasing to expected total
3125 Ordinance Updates	0.00	0.00	5,000.00	5,000.00	100.00%	
3130 Planning Services	0.00	0.00	26,500.00	26,500.00	100.00%	
3240 Advertising	0.00	0.00	2,000.00	2,000.00	100.00%	
3305 Historical Society	1,800.00	0.00	1,800.00	0.00	.00%	agency requested
3330 RWPA Milfoil	20,000.00	20,000.00	17,000.00	-3,000.00	-15.00%	agency requested
3335 Street Flag Replacement	1,000.00	0.00	1,000.00	0.00	.00%	
3340 GPCOG	4,436.00	4,436.00	0.00	-4,436.00	-100.00%	not recommending, request 7,098
3346 Hawthorne House	1,000.00	1,000.00	1,000.00	0.00	.00%	agency requested
3347 Vitalization Committee	5,000.00	255.00	0.00	-5,000.00	-100.00%	no request, confirmed
4090 Rte 302 Maintenance	30,000.00	12,087.64	35,000.00	5,000.00	16.67%	
5010 Hydrant Rental	6,332.00	3,084.00	6,332.00	0.00	.00%	
6005 Supplies General	0.00	0.00	500.00	500.00	100.00%	
7020 Street Lights	23,000.00	10,868.41	23,000.00	0.00	.00%	estimate
8010 302 Bond Principal	40,400.00	40,400.00	0.00	-40,400.00	-100.00%	paid off 2017
8015 302 Bond Interest	124.00	123.33	0.00	-124.00	-100.00%	paid off 2017
8020 Waterline Bond Principal	59,030.00	59,030.00	0.00	-59,030.00	-100.00%	paid off 2017
8025 Waterline Bond Interest	180.00	180.21	0.00	-180.00	-100.00%	paid off 2017
9035 Paving/Roads	0.00	0.00	75,000.00	75,000.00	100.00%	part here , rest in CIP
9065 Playground Improvements	0.00	0.00	35,000.00	35,000.00	100.00%	new/upgrade playground equipment
9000 - TIF	217,302.00	156,172.94	251,412.00	34,110.00	15.70%	

Town of Raymond 2018/2019 Budget

02/09/2018 Page 17

				Man Req vs"	Man Req vs	
	2018	2018	2019	Curr Bud	Curr Bud	
	Budget	YTD	Manager	Change \$	Change %	
Dept/Div: 50-5500 General Assistance / GA						
3500 Client Benefits/Services	6,000.00	2,921.60	8,000.00	2,000.00	33.33%	70% reimbursement included in revenue
5500 - GA	6,000.00	2,921.60	8,000.00	2,000.00	33.33%	

Town of Raymond 2018/2019 Budget

02/09/2018 Page 18

				Man Req vs"	Man Req vs	
	2018	2018	2019	Curr Bud	Curr Bud	
	Budget	YTD	Manager	Change \$	Change %	
Dept/Div: 60-6000 Education / RSU						
3200 Assessment	9,172,708.00	5,357,134.39	9,172,708.00	0.00	.00%	using last year as a place holder
6000 - RSU	9,172,708.00	5,357,134.39	9,172,708.00	0.00	.00%	

Town of Raymond 2018/2019 Budget

02/09/2018 Page 19

				Man Req vs"	Man Req vs	
	2018	2018	2019	Curr Bud	Curr Bud	
	Budget	YTD	Manager	Change \$	Change %	
Dept/Div: 70-4000 Employee Benefits	/ Employee Benefits					
2020 Health Insurance	270,000.00	140,948.63	284,220.00	14,220.00	5.27%	see schedule
2030 Life insurance	4,300.00	3,189.70	4,800.00	500.00	11.63%	
2040 Retirement	45,000.00	22,767.72	45,000.00	0.00	.00%	
2050 Social Security & Medicare	101,880.00	53,874.51	101,200.00	-680.00	67%	
4000 - Employee Benefits	421,180.00	220,780.56	435,220.00	14,040.00	3.33%	

Town of Raymond 2018/2019 Budget

02/09/2018 Page 20

				Man Req vs"	Man Req vs	
	2018	2018	2019	Curr Bud	Curr Bud	
	Budget	YTD	Manager	Change \$	Change %	
Dept/Div: 71-4100 Insurance / Insurance						
3410 Liability/Vehicle Insurance	37,521.00	30,578.00	39,161.00	1,640.00	4.37%	see schedule
3420 Unemployment Insurance	1,000.00	0.00	1,000.00	0.00	.00%	
3425 Workers Comp	23,456.00	20,817.50	28,030.00	4,574.00	19.50%	see schedule
4100 - Insurance	61,977.00	51,395.50	68,191.00	6,214.00	10.03%	

Town of Raymond 2018/2019 Budget

02/09/2018 Page 21

					Man Req vs"	Man Req vs	
		2018	2018	2019	Curr Bud	Curr Bud	
		Budget	YTD	Manager	Change \$	Change %	
Dept/Div: 72-9100	County Tax / County Tax						
3200 Assessment		727,076.00	727,076.00	727,076.00	0.00	.00%	using last year as a placeholder
	9100 - County Tax	727,076.00	727,076.00	727,076.00	0.00	.00%	

Town of Raymond 2018/2019 Budget

02/09/2018 Page 22

				Man Req vs"	Man Req vs	
	2018	2018	2019	Curr Bud	Curr Bud	
	Budget	YTD	Manager	Change \$	Change %	
Dept/Div: 80-1300 Debt Service / Debt Serv	rice					
8030 2013 Bond Principal	200,000.00	200,000.00	200,000.00	0.00	.00%	per schedule
8035 2013 Bond Interest	32,000.00	17,000.00	28,000.00	-4,000.00	-12.50%	per schedule
8040 2015 Bond Principal	90,000.00	90,000.00	90,000.00	0.00	.00%	per schedule
8045 2015 Bond Interest	13,200.00	7,050.00	11,400.00	-1,800.00	-13.64%	per schedule
8050 PSB Bond Principal	106,356.00	106,356.00	0.00	-106,356.00	-100.00%	paid off 2017
8055 PSB Bond Interest	325.00	324.68	0.00	-325.00	-100.00%	paid off 2017
1300 - Debt Service	441,881.00	420,730.68	329,400.00	-112,481.00	-25.46%	

Town of Raymond 2018/2019 Budget

02/09/2018 Page 23

					Man Req vs"	Man Req vs	
		2018	2018	2019	Curr Bud	Curr Bud	
		Budget	YTD	Manager	Change \$	Change %	
Dept/Div: 90-1500	Capital Improvements	/ Capital Improve	ments				
9005 Equipment		132,663.17	47,567.13	215,000.00	82,336.83	62.06%	PWD request
9030 Municipal Fac	cilities	37,211.44	-77,812.06	35,000.00	-2,211.44	-5.94%	PWD request
9035 Paving/Roads	5	458,791.33	330,019.67	245,000.00	-213,791.33	-46.60%	additional request in TIF
9040 Signs		62,000.00	63,774.81	0.00	-62,000.00	-100.00%	project completed
9045 Technology		30,916.94	30,916.94	0.00	-30,916.94	-100.00%	per Tech Director
9060 Fire CIP		430,944.38	24,872.00	265,000.00	-165,944.38	-38.51%	Per FD
	1500 - Capital Improvements	1,152,527.26	419,338.49	760,000.00	-392,527.26	-34.06%	
	Expense Totals:	15,080,199.26	8,765,616.68	14,594,951.00	-485,248.26	-3.22%	

Capital Improvements

	Carryover from	2018	Per Worksheet
	2016/2017	Budget	Total
Equipment	42,663	90,000	132,663
Municipal Facilities	2,211	35,000	37,211
Paving/Roads	158,791	300,000	458,791
Signs		62,000	62,000
Technology		20,000	30,917
Fire CIP	320,944	110,000	430,944
	535,526	617,000	1,152,526



Susan L Look Raymond Town Clerk 401 Webbs Mills Road Raymond, Maine 04071 207.655.4742 x121

February 9, 2018

TO: Don Willard – Town Manager FROM: Sue Look – Town Clerk/Registrar

RE: FY 2018-19 Budget Proposal for Elections, Cemeteries, and Front Office

Attached please find budget details for Elections and Cemeteries for FY 2018-19.

Elections Budget:

- The budget is different than last year for the following reasons:
 - The wages for Election Workers continues to go up as Minimum Wage increases.
 - The amount the Town of Raymond is reimbursed by RSU #14 for the June Election was underestimated last year.
- This means a budget decrease of \$141.00 compared to last year.

NOTE: Since there are Constitutional issues with Ranked Choice Voting, I did not take this into account in the budget. 2 voting machines would be required for any elections that included Ranked Choice Voting.

Cemetery Budget:

- I am requesting an increase in the monies to repair stones from \$2,000 to \$3,500. In 2017-18 all of the stones that were broken in the old section of Raymond Hill Cemetery were fixed. In 2018-19 I am proposing to have the stones in this section cleaned. Many have so much moss and lichen growing on them that the writing is not legible.
- The new moving contract is an increase of \$7,000 over last year.

Front Office Hours:

 I am requesting increasing Alice Hamilton's and Cynthia Davenport's hours by a total of 1.5 hours per week. This will give them each 20 hours and will allow us to have coverage until the office closes each afternoon (which is when the office is most busy).

Budget cover letter 2018

The Raymond Fire Rescue Department hit a milestone this year by responding to over 900 calls for service. This increased demand for service takes a toll on our equipment, budget and personnel. Our calls for emergency medical services, are the majority of what we do with fifty-five percent of our volume. This year we have seen an increase in water rescue related calls, more severe weather generated issues and a decrease in mutual aid calls as both Windham and Casco have added to their daytime personnel and increased their response capabilities.

Fire Year Call Volume:

2017	2016	2015	2014	2013	2012
908	832	776	742	773	716

Our goals for the 2018-2019 year are to: Increase call company membership, maintain the budget expenses that are within our control, and increase the health and safety of our members with fire-fighter cancer prevention and physical fitness programs.

Fire service membership throughout Maine is critically low for most towns particularly during day hours. Our personnel are stretched thin, especially the call company members who combine their love of the job by dedicating hours to the Town in conjunction with working full-time jobs or being a college student or retiree. At times we are unable to staff all the allotted call company positions especially on days and weekends and often at the forefront of responses is the concern that not enough qualified personnel will be available to handle the incident. We have been innovative in addressing this challenge by adding four live-in fire science or paramedicine students, who are with us during the school year but home on holidays, long weekends and the summer.

We plan on continuing our efforts with a large-scale membership drive for the call company. Despite ongoing focused efforts to recruit we are always in competition with other departments, people's lives and job commitments and like most departments for every ten prospective applicants that come through the door only one to two will accept the job and be with us for more than three years. With the required education, uniforms and personal protective gear it cost an average of seven thousand dollars to fully train one person and takes three to four years for new members to gain the experience needed to be fully proficient in the job.

Though we continue to try to find creative funding mechanisms, we find it an increasing struggle to contain costs with service demands and the rising cost of capital and consumable goods. A set of firefighter turnout gear ten years ago was under \$1,200 and is now \$2,000. The SCBA replacement air tank is \$853 and in 2009 they were \$500 each. An EMT-Basic certification class has increased from \$325 to over \$900. These are illustrative of the cost increases we see throughout our service.

Over the last ten years the Fire Rescue Department obtained over \$500,000 in successful grant awards and the Fire Rescue Association has purchased and donated over \$150,000 of equipment and large-scale trainings. Our grants received have purchased NFPA and OSHA required equipment at a savings to our tax-payers. Grants have provided turnout gear, SCBA's, wildfire gear, large diameter hose and this spring we will take delivery of a new tanker at a savings of over \$260,000 to the Town.

Each year the Raymond Fire Rescue Association, which in reality are members of the department wearing a fund raiser hat, donate on average of \$15,000 to the department with equipment and paying for large scale trainings. Over the past ten years the R.F.R.A. has donated a fifteen lead Cardiac Monitor, ice and water rescue equipment, a power cot, two thermal imaging cameras, rated Nomex hoods, and money towards the digital sign. They provided funding to pay for two certification classes a year, so EMS members can receive necessary continuing educations hours to maintain their medical licenses, such as ACLS, PHTLS, AMLS, and specialized trainings for pediatrics and geriatrics along with fire trainings like "Managing the Mayday event" from national trainers. We use these mechanisms to offset and control the budget.

There are many areas in which we cannot control cost. These include changes in safety standards, protocol, which we must operate within, increased demands, and cost of materials and goods. The other issue is the cost of ongoing maintenance of facilities, with multiple heating and air handling plants, electrical systems, alarm and sprinkler systems, which require maintenance to assure the systems running efficiently. The cost of staffing which is always changing in the area and due to demand, a minimum wage increase last year and this coming year will influence our members and budget

Proudly I can say our team successfully saved lives, properties, and prevented emergencies through progressive code enforcement and educational efforts. We were able to improve our ISO rating one classification rate dropping from a class five to a class four, a testament to our ongoing training, education/enforcement and risk reduction efforts.

Sincerely

The Leadership Team

Raymond Fire and Rescue

FIRE RESCUE CIP BUDGET

Apparatus	Make / Year		Purchased from:	Price Paid	Replacement	2018-2019
					Cost- Today	
Rescue 1	2014 Ford E450	6 years	PL Custom	170,000.00	180,000.00	
Rescue 2	2012 Chevy 4500	6 years	6 years PL Custom 168,00		180,000.00	\$190,000.00
Engine 1	2004 E-1 Typhoon	2024	E-1 Demo	375,000.00	600,000.00).
Engine 2	2015 Pierce	2035	Pierce	324,000.00	440,000.00	
Tank 1	1997 International	2022	Demo-	220,000.00	300,000.00).
Tank 2	1989 Freightliner	Grant for 2018	ant for 2018 Tractor Trailer- rehab to T		300,000.00).
Utility 7	2003 Ford 550	2023	E-1		160,000.00	
Squad 8	1999 Freightliner	2029- redone in 2014	done in 2014 EVI Rescue		200,000.00	
Marine 1	28' Ambar 2 - 125 HP		State Surplus	14,132.00	250,000.00	
Marine 2	19" Whaler- 70 HP		State Surplus	600.00	15,000.00	
Service Truck 2	2015 Chevy 1/2 ton	2030	Quirk	29,000.00	30,000.00	
Unit 10	2015 Chevy Tahoe	2030	Quirk Augusta	34,000.00	40,000.00	
Utility 5	2000 Ford 250	2025	State Surplus	5,200.00	38,000.00	
ATV	2013 Polaris		Rochester Motor Sports	7,475.00	7,500.00	
Forestry Trailer	2012 Tailwind		Lee's Family Trailer	5,000.00	12,000.00).
Apparatus Totals						\$190,000.00
Current CIP plan for	r \$75,000.00 to Rescue Res	erve every year				\$75,000.00
Total Projected CIP	Needs		+			\$265,000.00
.,						,,
Apparatus to Purch	ase					Rescue 2
						\$190,000.00
						Take from
						Reserve

324,577.00 Currently in Fire Dept. CIP Reserve

-7,500.00 Designated for Marine 1 painting

-150,000.00 Designated for Rescue Reserve

-100,000.00 Designated for PSB Facility - \$250K CIP last year 67,077.00 CIP Balance

In CIP Operations Account

\$150,000.00 Designated for PSB
-\$43,264.00 Roof Deposit Paid
-\$106,736.00 For Roof & Projects

\$0.00 Balance (once projects done)



PO Box 336

Westbrook, ME 04098-0336

207-854-9771 ph

207-887-7216 fx

Letter of Transmittal

To:

Town of Raymond

From:

Joanne Majka

Attn: Don Willard

401 Webbs Mill Road

Raymond, ME 04071

Date:

January 17, 2018

Re:

Town Contract Renewal 2019

CC:

file

Please find the enclosed 2 copies of the Animal Refuge League of Greater Portland (ARLGP) shelter contract renewals. The rate for your fiscal year 2019 is remaining the same at \$1.40. Additionally, you will find 2017 animal statistics attached to the contracts.

To renew your contract with the ARLGP, enter the date on page 1 and sign on page 4 on each contract. Please return one copy of the contract back to the ARLGP.

Currently we do not collect and reimburse the Town of Raymond any Impound Fee from anyone who claims a dog or cat that was brought to us by the Raymond ACO or a Raymond officer. If you want to initiate this process, please notify us in writing.

If you have any questions or need additional information, please do not hesitate to call Joanne Majka at 207-517-3933.

Sincerely,

Joanne Majka

Raymond Intakes 2017							
	Cat	Dog	Rabbit	Other	Total		
Clinic	3	6	0	0	9		
Surrender	6	3	2	0	11		
Returned	2	2	0	0	4		
Stray	5	7	1	0	13		
Total	16	18	3	0	37		

Raymond Outcomes 2017						
	Cat	Dog	Rabbit	Other	Total	
Adoption	18	15	2	2	37	
Clinic	3	6	0	0	9	
DOA	0	0	0	0	0	
Euthanized	1	0	0	0	1	
RTO	1	4	1	0	6	
Total	23	25	3	2	53	

Public Works

Budget 2018/2019

I budgeted for 1,200 tons of salt for winter 2018/2019 operations. We use approximately 380 tons of salt to mix with winter sand to stockpile and the remainder is used for cleaning up after the storm. We have started using more salt on the heavier traveled roads at the start and end of each storm to help with clean up. This will also save fuel and time. Currently, we pay \$59.70/ton adding \$11,940.

I have increased fuel and utilities to more accurately reflect the cost and usage and added \$20,000 to Capital Improvements for paving of roads to support our continued goal of road improvement. I also increased the equipment budget line to allow for the purchase of a used 2-3 cubic yard front-end loader and to replace a 2003 ¾ ton Pick-up truck.

Lastly, I'm negotiating with the Plow Contractor to reduce the contract by \$34,000 by taking back a 6-mile route. All other line items in my budget will remain the same.

		Health	Dental	Life	STD/LTD
Current mo	onthly	15,783.57	1,299.37	249.23	31.24
		12.00	12.00	12.00	12.00
Current		189,402.84	15,592.44	2,990.76	374.88
5%		9,470.14	779.62	149.54	18.74
Additional				1,260.00	
		59,000.00			
unfilled ful	ltime				
Fire	prem	16,380.00			
	HRA	4,000.00			
Withholdin	g	(10,410.92)			
		267,842.06	16,372.06	4,400.30	400.00
			284,214.12		4,800.30

MEMIC

Initial premium	23,859.00
adjustment	1,767.00
	25,626.00
audit premium for prior	1,588.00
	27,214.00
	1.03
	28,030.42

other insurance Kyes

Property	12,743.00
General	2,875.00
Public Officials	
Employment Practices	4,145.00
Auto	9,968.00
Umbrella	1,151.00
Rescue	1,500.00
	33,789.00
Bonds	626.00
Cyber	2,529.00
	36,944.00
	6% increase
	39,160.64
	39,161.00

Agency submissions included in budget

Regional Transportation Program (community development)

American Legion Post 155 (cemeteries)

Raymond Baseball (recreation)

Raymond Rattlers (recreation)

Raymond Rec Agawam Mowing (recreation)

Raymond Village Library

Raymond Historical Society (TIF)

Raymond Waterways Protective Association (TIF)

Hawthorne House (TIF)



To: Town Managers: Robert Peabody, Bridgton; Mitchell Berkowitz, Naples; David Morton, Casco;

Don Willard, Raymond; Anthony Plante, Windham

From: Jack De Beradinis, Executive Director, Regional Transportation Program (RTP)

December 12, 2017 Date:

Re: Funding Request for Lakes Region Explorer FY 7/1/2018 - 6/30/2019

I am writing to request financial support in the amount of \$9,656 from each of the five towns along Route 302 served by RTP's Lakes Region Explorer, namely: Bridgton, Naples, Casco, Raymond and Windham. I have included budgetary information along with an update on our service to the Lakes Region. Please consider this proposal separate from RTP's annual funding request to supplement our demand/response and shopper shuttle transportation to your communities. Specific application forms for funding the Lakes Region Explorer will be submitted to the Towns of Bridgton and Naples as required.

As stated in my funding request last year, this public bus service is made possible through the efforts and support of many individuals, businesses and governmental entities that work closely with RTP. Our key partners in this endeavor include the five towns named above, the Federal Transit Administration. MaineDOT, GPCOG, Opportunity Alliance, Cumberland County, Department of Energy, Bridgton Transit Association, Community Transportation Association of America and local newspapers, etc.

As you may recall, RTP implemented the Lakes Region Explorer service four years ago. This service provides four round trips from 6:00 AM to 10:15 PM between Bridgton and Portland each weekday with connections to the Metro bus system. In addition to the scheduled stops in each town, the driver will make a few extra pickups and drop-offs along the way providing such accommodations are safe and do not cause the bus to run behind schedule. Our bus is lift-equipped with a Wi-Fi connection and bike rack. The driver will initiate text alerts for service delays and our connection to google transit enable riders to view the stop areas from their smart phones.

In the first year of service, RTP provided less than 4,000 one-way trips (boardings) for individuals going to work, medical appointments, shopping, school, summer camps, recreation and personal visits. During the second fiscal year ended September 2015, the Explorer provided 5,966 trips while in FY 2016, we provided 8,814 trips representing a 48% increase over the prior year. This past fiscal year, our boardings increased to 9,597.

In the coming year, we plan to add real-time GPS technology in order for our riders to receive accurate estimates on their smart phones for arrival times at each stop. In addition, we will continue to provide current text alerts informing the riders of delays, breakdowns or cancellations due to inclement weather.



Together, these technologies will substantially enhance the efficiency and usability of the service which, in turn, should attract new riders. The additional expenditures related to the GPS tracking system will be offset by the elimination of our Saturday service which has not generated sufficient ridership. RTP may restart Saturday service at some point in the future. Continued promotion and utilization of our service along with new riders subsidized under Windham's CDBG grant should increase our trips to 11,000 in the coming year. During this past year, the Explorer provided nearly 800 subsidized trips. Finally, in the coming year, RTP will replace the Explorer with a new bus with added seating. We will retain the current Explorer as our backup vehicle.

The Lakes Region Explorer not only provides low-cost public transportation to and from several points between Bridgton and Portland, but should also serve to enhance aspects of the region's economic and community development. Connectivity in rural areas is key for those who need access to essential services or other life pursuits but are dependent on public transportation for reasons of cost, age and convenience. Beyond this, the Explorer has been present at holiday celebrations in the region and will continue to provide residents free transportation to and from the Maine Blue's Festival held in Naples. We endeavor to become an important public service to your communities.

The attached budget indicates total revenues of \$144,345 with 33% or \$48,280 from the five towns served. RTP will apply the difference of \$96,065 from federal grants and fare revenues. Total expenses amounting to \$144,345, relates to staffing and the operation of the Explorer and its backup bus. As indicated in last year's funding request, RTP is a small nonprofit agency that continues to struggle with its own financial issues to provide transportation to the disabled, elderly and low-income residents of Cumberland County. We remain dependent on the five towns served by the Explorer to continue their individual contribution of \$9,656. Also attached is information on last year's "Boardings from Town Stops" and a chart showing the increase in utilization of the service between FY 2016 and 2017.

Thank you for your consideration.

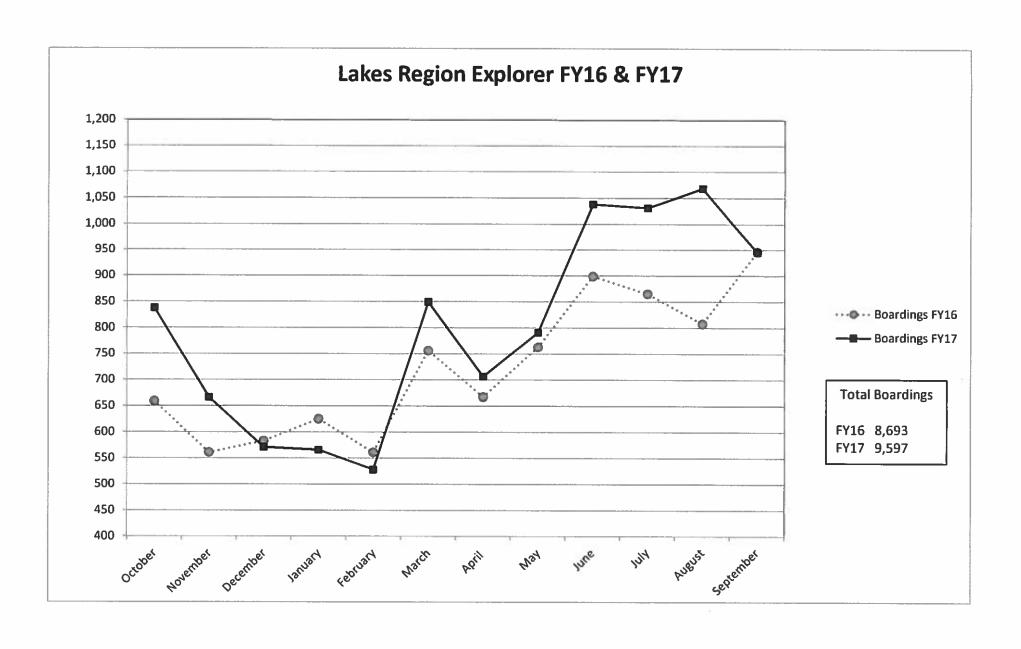
Lakes Region Bus Service 7/1/2018 - 6/3				
Bridgton-Portland/ 4 round trips daily/ Monday-Friday				
(Lakes Region stops in Bridgton, Naples, Casco, Raymond, Windham)				
Operational Support and Revenue				
RTP applies FTA 5311 rural funds				57,00
RTP applies FTA RTAP (Rural Assistance) Funds				13,00
Contribution from 5 towns (\$9,656 per town)				48,28
Farebox revenues				24,56
CDBG grant admistered by Town of Windham Issuance of tickes for low-income residents				1,50
Total Operational Support and Revenue				144,34
Operational Expense				
LRE Driver hours per week	78			
Weeks per year	52			
Total Annual Hours	1 32	4,056		
Drivers Rate of Pay		15.7028		
Total Driver Wages	-	13.7020	63,691	
Administrative Wages (3% of 216,480)			6,494	
Dispatch Wages (3% of 264,332)			7,930	
Maintenance Wages (3% of 94,411)			2,832	
Fica (7.65%)			1,320	
Uniforms (3 drivers)	i		750	
Workers' Comp - (63,691/ 100 x \$5.16)			3,286	
Unemployment			810	
Bus WIFI			480	
Real-time GPS			5,000	
Advertising/Publications			4,000	
Miles Weekly (40 miles x 8 trips x 5 days)	1,600			
Weeks per year	52			
Total miles per year		83,200		
Total Miles (discounted to 95% for holidays and weather)		79,040		
Average Miles per gallon		8.5		
Gallons Required		9,299		
Diesel Price per Gallon (Net of fuel tax)		2.50		
Fuel Expense			23,247	
Estimated Vehicle Maintenance (parts/towing)			6,500	
Greater Portland Council of Governments (on site support for program development, presentations, etc.)			18,000	
Adjustment for rounding			4	
Total Operational Expense		-	71	144,34

Lakes Region Explorer Fiscal Year 2017

FY 2017 Boardings from Town Stops

			<u> </u>									
	Oct	Nov	Dec	Jan	Feb	Mar	Apr	May	Jun	Jul	Aug	Sep
Bridgton	103	91	56	57	89	119	91	107	174	196	214	174
Naples	117	108	77	70	43	98	98	78	155	112	136	115
Casco	46	44	44	44	45	67	58	77	75	45	84	61
Raymond	101	81	60	70	48	88	71	105	98	81	59	70
Windham	160	81	109	111	100	165	109	112	149	148	140	162
Westbrook	21	12	14	11	3	10	18	14	8	18	5	7
Portland	290	249	211	203	200	302	261	298	379	431	430	356
Total	838	666	571	566	528	849	706	791	1038	1031	1068	945

Totals
1,471
1,207
690
932
1,546
141
3,610
9,597







American Legion Post155 Naples, Maine 04055

26 Casco Rd. P.O. Box 164

To the Town of Raymond,

The American Legion Naples, Casco, Raymond Memorial Post 155 would like to request from the Town of Raymond \$400. These funds will be used for Memorial Day observances including grave markers and flags for Veterans graves.

Thank you for your continued support of our Veterans.

For God and Country

Willis Stuart

Commander Post 155



January 28, 2018

Town of Raymond 401 Webbs Mills Road Raymond, ME 04071

Attn: Cathy Ricker

Dear Cathy,

Raymond Baseball and Softball would like to request consideration for \$2000 funding from the town for the 2018-19 budget year. I have also attached a copy of our annual operating budget.

If you have any questions, I can be best reached at 207-650-7163

Thank you,

Raymond Baseball & Softball

Darren St Peter, President

Raymond Baseball and Softball - 2018 Season Budg	et - Approved at January Meeti	ng
	Actual	Proposed
Income	2017	2018 Budge
Player Registrations	5,867	5,800
Team Sponsors - Local Businesses	3,600	3,400
Concession Stand Net Income	1,042	1,500
Fund Raising Events	1,560	1,200
Town of Raymond Appropriation	1,000	2,000
Fence Sign Renewal Fees	50	250
Donations	172	300
Picture Sale Income	-	-
Total Income	\$ 13,291	\$ 14,450
Expenses		
Hats and Uniforms	4,249	4,000
Equipment	2,271	4,000
Field Improvements & Maintenance	300	1,000
League Fees and Insurance	2,173	2,200
Umpire Fees	940	1,200
Training for Coaches	-	250
Sponsor Plaques	306	300
Trophies	-	240
Electricity	537	300
Administrative Costs	353	500
Bank and Paypal Fees	-	50
Closing Ceremonies	-	150
Gym Rental Fee	263	260
Juniors Softball Travel Costs	-	-
Contingency	-	
Total Expenses	\$ 11,390	\$ 14,450
Net Income	\$ 1,901	\$ -

January 30, 2018

Don Willard Town Manager Town of Raymond 401 Webbs Mill Rd Raymond Me.04071

Dear Don,

I am writing to request the distribution of funds that the town has set aside for the Raymond Rattlers S.C. from the registrations last year.

Below is a list of our 2017/2018 expenses.

Insurance \$600 Groomer service and repair \$2100 Postage \$300 Trail maintenance \$3900 Charity donations \$300 Equipment payment for the year \$2640

If you have any questions, please contact me at 776-5489.

Sincerely,

Larry Wood Vice President Raymond Rattlers December 31, 2017

Don Willard Town of Raymond 401 Webbs Mills Road Raymond, ME 04071

Dear Don,

As President of Raymond Recreation Association, I would like to respectfully request \$2,000.00 for the mowing of the Camp Agawam fields for the fall soccer season of 2018. This funding directly benefits our fall soccer programs and without it, the program fees would have to increase substantially. The increase would place a burden on many families, resulting in some families not being able to enroll their child(ren).

Our mission at Raymond Recreation Association is to keep our program fees affordable, while also remaining self-sustaining. Our programs are administered, directed, and instructed by volunteers within the community. The only exception is our swim program, "Every Child a Swimmer", where we must hire Red Cross Certified Life Guards and Instructors. In the past we have held a fruit fundraiser to help offset the costs of the swim program and plan to continue this annual fund raiser in the coming year. Also, rising costs for insurance, as well as much needed background checks for volunteers, have had a significant effect on our programs costs. We have attached our income statement from last year and our current year to date through December.

On behalf of Raymond Recreation Association, we would like to thank you for your past support in funding the costs for mowing at the Camp Agawam field. On behalf of all the kids in our rec program, we hope you will approve this funding again this year.

Sincerely,

Beth Clark, President

Raymond Recreation Association

Raymond Recreation Profit & Loss Prev Year Comparison April 2016 - March 2017 and Current YTD thorugh Dec 2017

	YTD	Last fiscal Year
	Apr '17 - Dec '17	Apr '16 - Mar 17
Ordinary Income/Expense		
Income		
Contributions Income	5.00	0.00
Fruit Sale	0.00	2,215.00
Program Fees	17,367.75	23,746.07
Total Income	17,372.75	25,961.07
Expense		
Bank Service Charges	0.00	0.00
Fruit Fundraiser Expense	0.00	1,736.47
	4,760.00	4,662.00
Miscellaneous	0.00	0.00
Postage and Delivery	0.00	98.00
Program Expense	9,325.29	19,748.65
Supplies	0.00	62.25
Total Expense	14,085.29	26,307.37
Net Ordinary Income	3,287.46	-346.30
Other Income/Expense		
Other Income	7.74	10.66
Net Other Income	7.74	10.66
Net Income	3,295.20	-335.64



December 18, 2017

Mr. Don Willard

Library Director Allison Griffin Raymond Town Manager 401 Webbs Mills Road Raymond, ME 04071

Board of Trustees

Dear Don,

Sheila Bourque President Dear Don

Paul Cullinan Vice-President Enclosed please find a copy of our budget for the 2018-2019 fiscal year, along with our current financials though November 30th, and the 2016-17 year end income statement from last year.

Leigh Walker Treasurer

2017 continued to bring positive change to the library:

Janet Walker Secretary

seeretary

Kim Allen
Nick Hardy

Mark Jordan

Briana Bizier

Mary-Therese Duffy

Abagail Lougee

- This year the library went through a significant renovation of the office area and bathroom. These projects expanded storage, improved the circulation desk area, provided an ADA compliant restroom and enhanced the library's welcoming atmosphere.
- We have developed a technology plan. Much of our technology needs to be upgraded. Through a generous grant from Dielectric, we were able to purchase four laptops in order to offer technology classes for all ages, but our heavily-used patron computers are in desperate need of replacement.
- We have been able to establish a STEAM (science, technology, engineering, arts and mathematics) program through the incremental funding we received from the town last year. These funds have allowed us to purchase supplies and equipment that allow young patrons to engage in coding, building, geology, crafts and microbiology activities.
- We have expanded and strengthened our library board, bringing on five new Board members over the last four months. Each of these community members bring new expertise and energy to our Board.
- We are supporting the arts community through a new collaboration with the Raymond Arts Alliance. We are looking to strengthen arts programming, collaboration and communication between artists of all kinds.



In our 2016-2017 income statement you will notice a \$46,000 surplus. This is due to several primarily non-recurring events. (The information about these events, which are noted below, is shaded in yellow on the financials.)

- Our accounting firm, in accordance with standard accounting procedures, adjusted our financials to
 move the expenses related to improvement to the building (our renovation project) to the balance
 sheet as an asset. Since the improvement is an added asset that is usable for multiple years, it is
 appropriate for it to go through the depreciation process. The offsetting income flowed through the
 income statement reflecting almost \$20,000 of the surplus.
- A combination of gain in our investment account and removing the unrealized gains line off the balance sheet resulted in \$12,000 additional income that was not budgeted.
- We exceeded our annual appeal budget by about \$7000
- We underspent payroll by about \$7000 against budget (because we did not have a library director for the first quarter of this fiscal year.)

In our current year to date income statement you will notice a \$17,000 deficit. There are primarily two reasons for this. (These are also shaded in yellow on the financials.)

- We had not received our second payment of \$15,000 from the town. It came in in December.
- Our Annual Appeal had not been sent out. It went out in December and we are starting to see donations come in now.

This year we are respectfully requesting \$60,000. This is the same request as last year. In keeping our promise to not ask for more funding, our budget shows a \$1,112 deficit. Along with other small businesses in Maine, we are challenged by the increases in the minimum wage. We also needed to establish a technology budget for gradual but continual updating of our computers. We believe that, with the continued support from the town, our library supporters, our fundraisers, and working on additional grant funding, we will be able to balance next year's budget.

We are grateful for the past financial support from the town and appreciate your consideration of this request.

Sincerely,

Lawaike-

Leigh Walker, Treasurer

Raymond Village Library

STATEMENT OF FINANCIAL POSITION

As of November 30, 2017

	TOTAL
ASSETS	
Current Assets	
Bank Accounts	
1000 Key Investments	109,660.79
1010 CU Checking	5,802.65
1020 CU Money Market	16,754.37
1030 CU Savings	20.50
Total Bank Accounts	\$132,238.31
Total Current Assets	\$132,238.31
Fixed Assets	
1220 Building	133,500.00
1221 Depreciation - Building	-46,211.08
Total 1220 Building	87,288.92
1230 Furniture & Fixtures	30,600.00
1231 Depreciation - Furniture & Fixtures	-30,600.00
Total 1230 Furniture & Fixtures	0.00
1240 Land	27,500.00
1250 Capital Improvements	18,386.30
Total Fixed Assets	\$133,175.22
TOTAL ASSETS	\$265,413.53
LIABILITIES AND EQUITY	
Liabilities	
Total Liabilities	
Equity	
3500 Restricted Funds	
3510 Automation Fund	1,765.27
3520 Book, Audio & Video Fund	8,650.00
3530 Capital Improvement and Building Maintenance Fund	5,784.13
3545 King Grant - Fire System	
3560 Raymond Community Garden	610.45
3565 Raymond Arts Alliance	500.00
3580 IDS	3,000.00
3590 ECS	1,516.96
Total 3500 Restricted Funds	22,140.92
3900 Unrestricted Net Assets	260,846.74
Net Revenue	-17,574.13
Total Equity	\$265,413.53
TOTAL LIABILITIES AND EQUITY	\$265,413.53

Raymond Village Library

raymena rmage ziorary								
			2017	-2018 Actual				
			YTD	through				
	2016-	2017 Actual	11/30)	2017	-2018 Budget	201	8-2019 Budget
Income								
Income	¢	20 602 77	¢	2 205 00	\$	20,000,00	•	20,000,00
4100 Annual Appeal	\$	30,692.77	\$	2,385.00	Þ	29,000.00	Þ	30,000.00
4200 Events - Fundraising								
4201 Plant Sale	\$	2,106.95			\$	1,800.00	\$	2,500.00
4202 Garden Tour	\$	6,029.00	\$	10.00			\$	4,000.00
4203 Holiday Sale	\$	1,305.30	\$	657.00	\$	1,200.00	\$	1,300.00
4204 Other Fundraisers	\$	837.00	\$	202.34	\$	400.00	\$	600.00
4205 Book Sale	\$	4,314.39	\$	1,367.49	\$	5,000.00	\$	5,000.00
4206 ELR Maine Event	\$	2,585.00	\$	1,188.70				
Total 4200 Fudraising	\$	17,177.64	\$	3,425.53	\$	8,400.00	\$	13,400.00
4300 Other Contributions								
4304 Donation Jar - Not Books	\$	824.50	\$	152.00				
4305 Donations Other	\$	1,839.69	\$	1,311.50	\$	1,000.00	\$	1,000.00
4306 Raymond Town Funds	\$	56,000.00	\$	15,000.00	\$	60,000.00	\$	60,000.00
Total 4300 Other Contributions	\$	58,664.19	\$	16,463.50	\$	61,000.00		61,000.00
								ŕ
4402 Interest Income	\$	793.57						
4403 Investment Income	\$	767.15	\$	632.01	\$	500.00	\$	500.00
4404	ф.	40 504 00	æ	4 407 00				
4404 Investment Gains/Losses	\$	12,501.82		4,487.08	•	500.00	_	500.00
Total 4400 Investment Income	\$	14,062.54	\$	5,119.09	\$	500.00	Þ	500.00
Total 4000 Unrestricted Income	\$	120,597.14	\$	27,393.12	\$	98,900.00	\$	104,900.00
4600 Grant Funds	\$	823.24						
4701 Norway Savings Grant	\$	1,000.00						
4702 PTO Childrens expenses	\$	350.00						
4703 Community Garden	\$	505.70						
4704 King Grant Fire System	\$	5,361.89	\$	324.00				
4705 Special Proj Const.	\$	17,803.63	\$	4,304.08				
4799 Restricted - other	\$	1,907.54						
Total 4700 Restricted Income	\$	26,928.76	\$	4,628.08				
4900 In-Kind Contributions	\$	1,767.75						
Total Revenue	\$	150,116.89	\$	32,021.20	\$	98,900.00	\$	104,900.00
- · · · · · · · · · · · · · · · · · · ·								
Expenditures								
6000 Operational Expenses	^	F 0== ::	^	4.005.15	Φ.	0.000.00	Φ.	0.000.00
6100 Fundraising Expense	\$	5,352.81	\$	1,832.44	Ъ	2,000.00	Ъ	2,000.00

6300 Restricted Funds	\$	312.89				
6400 Books/Media/Magazines	\$	9,919.09	\$	4,768.84	\$ 11,500.00	\$ 11,000.00
6401 Programs & Supplies	\$	2,812.67	\$	976.96	\$ 1,200.00	\$ 3,000.00
6500 Payroll & Expenses	\$	61,158.68	\$	28,570.61	\$ 63,550.00	\$ 72,150.00
6600 Professional Exp	\$	1,305.00	\$	625.00	\$ 1,650.00	\$ 1,150.00
6700 Building & Maintenance	\$	11,519.65	\$	3,297.20	\$ 7,312.00	\$ 8,312.00
6800 General Expenses	\$	7,084.28	\$	5,220.20	\$ 8,600.00	\$ 8,400.00
6900 In-Kind expenses	\$	650.00				
6910 Special Project	\$	-	\$	4,304.08		
Total Expenditures	\$	100,115.07	\$	49,595.33	\$ 95,812.00	\$ 106,012.00
Other Expenditures						
5251 Building Depreciation	\$	3,423.08				
Net Revenue	\$	46,578.74	\$	(17,574.13)	\$ 3,088.00	\$ (1,112.00)
Please see the attached letter for explana	ation o	f shaded areas	in y	yellow		

Form JJUFLZ Return of Organization Exempt From Income Tax 2014 Under section 501(c), 527, or 4947(a)(1) of the Internal Revenue Code (except private foundations) Open to Public Do not enter social security numbers on this form as it may be made public. Inspection Department of the Treasury Information about Form 990-EZ and its instructions is at www.irs.gov/form990. Internal Revenue Service For the 2014 calendar year, or tax year beginning 07/01/14, and ending 06/30/15Check if applicable: D Employer identification number C Name of organization Address change 32-0157339 RAYMOND VILLAGE LIBRARY Name change Number and street (or P.O. box, if mail is not delivered to street address) Room/suite E Telephone number Initial return 207-655-4283 Final return/terminated P. O. BOX 297 City or town, state or province, country, and ZIP or foreign postal code Amended return F Group Exemption Application pending RAYMOND ME 04071 Number > Check ► X if the organization is not Accounting Method: X Cash | Accrual Other (specify) ▶ Website: ▶ WWW.RAYMONDVILLAGELIBRARY.ORG required to attach Schedule B Tax-exempt status (check only one) — X 501(c)(3) 501(c)() ◀ (insert no.) 527 (Form 990, 990-EZ, or 990-PF). 4947(a)(1) or Trust X Corporation Form of organization: Association Other Add lines 5b, 6c, and 7b to line 9 to determine gross receipts. If gross receipts are \$200,000 or more, or if total assets 89,006 (Part II, column (B) below) are \$500,000 or more, file Form 990 instead of Form 990-EZ Revenue, Expenses, and Changes in Net Assets or Fund Balances (see the instructions for Part I) Check if the organization used Schedule O to respond to any question in this Part I 68,815 Contributions, gifts, grants, and similar amounts received 1 4,761 2 Program service revenue including government fees and contracts 2 3 Membership dues and assessments 3 5,217 4 Investment income Gross amount from sale of assets other than inventory 5a Less: cost or other basis and sales expenses _______5b Gain or (loss) from sale of assets other than inventory (Subtract line 5b from line 5a) Gaming and fundraising events Gross income from gaming (attach Schedule G if greater than \$15,000) 6a Gross income from fundraising events (not including \$ from fundraising events reported on line 1) (attach Schedule G if the sum of such gross income and contributions exceeds \$15,000) 6b Less: direct expenses from gaming and fundraising events Net income or (loss) from gaming and fundraising events (add lines 6a and 6b and subtract line 6c) ______ Gross sales of inventory, less returns and allowances 7a Less: cost of goods sold Gross profit or (loss) from sales of inventory (Subtract line 7b from line 7a) 10,213 8 8 Other revenue (describe in Schedule O) 89,006 9 9 Total revenue. Add lines 1, 2, 3, 4, 5c, 6d, 7c, and 8 Grants and similar amounts paid (list in Schedule O) 10 10 11 Benefits paid to or for members 11 63,820 Salaries, other compensation, and employee benefits 12 12 Professional fees and other payments to independent contractors 13 13 6,680 14 Occupancy, rent, utilities, and maintenance 14 15 Printing, publications, postage, and shipping 15 31,050 Other expenses (describe in Schedule O) 16 16

Total expenses. Add lines 10 through 16

Net assets or fund balances at beginning of year (from line 27, column (A)) (must agree with

Excess or (deficit) for the year (Subtract line 17 from line 9)

Other changes in net assets or fund balances (explain in Schedule O)

Net assets or fund balances at end of year. Combine lines 18 through 20

end-of-year figure reported on prior year's return)

17

18

Net Assets

101,550

-12,544

275,264

252,894

-9,826

17

18

.......

Check if the organization used Schedule O to respond to any question in this Part II							X
	words as v		(B) End of year				
22	Cash, savings, and investments				152,226	22	133,271
					125,058	23	121,635
24	Land and buildings Other assets (describe in Schedule O)				0	24	
					277,284	25	254,906
25	Total assets				2,020	26	2,012
26	Total liabilities (describe in Schedule O)				275,264	27	252,894
9499777	Net assets or fund balances (line 27 of column (B) must agree			C F		21	232,031
	Part III Statement of Program Service Accomp	1.00			i we est		
0.0000	Check if the organization used Schedule O to	respond to any	question in th	is Part II	1	/ D	Expenses
	at is the organization's primary exempt purpose?						equired for section
	See Schedule O						1(c)(3) and 501(c)(4)
	scribe the organization's program service accomplishments for e						janizations; optional for
	measured by expenses. In a clear and concise manner, describe		rided, the numb	er of		oth	iers.)
per	sons benefited, and other relevant information for each program						
28	LIBRARY SERVICES AS STATED IN MISSION.						

							00 164
	(Grants \$) If this amount includes f	oreign grants, che	ck here			28a	99,164
29	13512514554554554554555555555555555						
				and energy			
	Land Company and the Company a						
	(Grants \$) If this amount includes f	oreign grants, che	ck here			29a	
30					arran en		
	(Grants \$) If this amount includes f	oreign grants, che	ck here			30a	
31	Other program services (describe in Schedule O)			CECENSIA MINISTER MIN			
	No. 11 The Control of		at the same			31a	
	(Grants \$) If this amount includes t	oreign grants, che	ck nere			910	The second secon
32	(Grants \$) If this amount includes f Total program service expenses (add lines 28a through 31a)					32	99,164
CANADA .	Total program service expenses (add lines 28a through 31a)	nployees (list eac	h one even if no	ot comper	nsated — see the	32 e instr	uctions for Part IV)
CANADA .	Total program service expenses (add lines 28a through 31a)	nployees (list eac	h one even if non in this Part IV	ot comper	nsated — see th	32 e instr	uctions for Part IV)
CANADA .	Total program service expenses (add lines 28a through 31a)	nployees (list eac ond to any questio (b) Average hours per week	h one even if non in this Part IV	ot comper	nsated — see the	32 e instru efits, mploye	e (e) Estimated amount of
CANADA .	Total program service expenses (add lines 28a through 31a) List of Officers, Directors, Trustees, and Key Er Check if the organization used Schedule O to resp	nployees (list eac ond to any questio	h one even if non in this Part IV	ot comper / able ition 99-MISC)	nsated — see th	32 e instru efits, mploye and	e (e) Estimated amount of other compensation
	Total program service expenses (add lines 28a through 31a) List of Officers, Directors, Trustees, and Key Er Check if the organization used Schedule O to resp	nployees (list eac ond to any questio (b) Average hours per week	h one even if non in this Part IV (c) Report compensa (Forms W-2/10)	ot comper / able ition 99-MISC)	nsated — see the	e instruction	e (e) Estimated amount of other compensation
	Total program service expenses (add lines 28a through 31a) List of Officers, Directors, Trustees, and Key Er Check if the organization used Schedule O to resp	nployees (list eac ond to any questio (b) Average hours per week	h one even if non in this Part IV (c) Report compensa (Forms W-2/10)	ot comper / able ition 99-MISC)	nsated — see the	e instruction	e (e) Estimated amount of other compensation
	Total program service expenses (add lines 28a through 31a) List of Officers, Directors, Trustees, and Key Er Check if the organization used Schedule O to resp (a) Name and title ELISSA GIFFORD	nployees (list eac ond to any questio (b) Average hours per week devoted to position	h one even if non in this Part IV (c) Report compensa (Forms W-2/10)	ot comper / able tion 99-MISC) nter -0-)	nsated — see the	e instruction	e (e) Estimated amount of other compensation
	Total program service expenses (add lines 28a through 31a) List of Officers, Directors, Trustees, and Key Er Check if the organization used Schedule O to resp (a) Name and title ELISSA GIFFORD PRESIDENT	nployees (list eac ond to any questio (b) Average hours per week devoted to position	h one even if non in this Part IV (c) Report compensa (Forms W-2/10)	ot comper / able tion 99-MISC) nter -0-)	nsated — see the	e instruction	e (e) Estimated amount of other compensation
	Total program service expenses (add lines 28a through 31a) List of Officers, Directors, Trustees, and Key Er Check if the organization used Schedule O to resp (a) Name and title ELISSA GIFFORD PRESIDENT EMILY ALLEN	nployees (list eac ond to any questio (b) Average hours per week devoted to position 2.50	h one even if non in this Part IV (c) Report compensa (Forms W-2/10)	ot comper/ able tion 99-MISC) nter -0-)	nsated — see the	e instru efits, mploye and nsation	e (e) Estimated amount of other compensation 0 0 0
	Total program service expenses (add lines 28a through 31a) List of Officers, Directors, Trustees, and Key Er Check if the organization used Schedule O to resp (a) Name and title ELISSA GIFFORD PRESIDENT EMILY ALLEN VICE PRESIDENT	nployees (list eac ond to any questio (b) Average hours per week devoted to position 2.50	h one even if non in this Part IV (c) Report compensa (Forms W-2/10)	ot comper/ able tion 99-MISC) nter -0-)	nsated — see the	e instru efits, mploye and nsation	e (e) Estimated amount of other compensation
	Total program service expenses (add lines 28a through 31a) List of Officers, Directors, Trustees, and Key Er Check if the organization used Schedule O to resp (a) Name and title ELISSA GIFFORD PRESIDENT EMILY ALLEN VICE PRESIDENT MARIE CONNOLLY	nployees (list eacond to any questio (b) Average hours per week devoted to position 2.50	h one even if non in this Part IV (c) Report compensa (Forms W-2/10)	ot comper/ able tion 99-MISC) nter -0-)	nsated — see the	e instru- efits, mploye and nsation	e (e) Estimated amount of other compensation 0 0 0 0 0
	Total program service expenses (add lines 28a through 31a) List of Officers, Directors, Trustees, and Key Er Check if the organization used Schedule O to resp (a) Name and title ELISSA GIFFORD PRESIDENT EMILY ALLEN VICE PRESIDENT MARIE CONNOLLY TREASURER	nployees (list eacond to any questio (b) Average hours per week devoted to position 2.50	h one even if non in this Part IV (c) Report compensation (Forms W-2/10)	ot comper/ able tion 99-MISC) nter -0-)	nsated — see the	e instru- efits, mploye and nsation	e (e) Estimated amount of other compensation 0 0 0
	Total program service expenses (add lines 28a through 31a) List of Officers, Directors, Trustees, and Key Er Check if the organization used Schedule O to resp (a) Name and title ELISSA GIFFORD PRESIDENT EMILY ALLEN VICE PRESIDENT MARIE CONNOLLY TREASURER JESSICA FAY	nployees (list eacond to any question (b) Average hours per week devoted to position 2.50 2.50	h one even if non in this Part IV (c) Report compensation (Forms W-2/10)	ot comper / / able tion 99-MISC) nter -0-)	nsated — see the	e instru- efits, mploye and nsation	e (e) Estimated amount of other compensation 0 0 0 0 0 0 0
	Total program service expenses (add lines 28a through 31a) List of Officers, Directors, Trustees, and Key Er Check if the organization used Schedule O to resp (a) Name and title ELISSA GIFFORD PRESIDENT EMILY ALLEN VICE PRESIDENT MARIE CONNOLLY TREASURER JESSICA FAY TRUSTEE	nployees (list eacond to any question (b) Average hours per week devoted to position 2.50 2.50	h one even if non in this Part IV (c) Report compensation (Forms W-2/10)	ot comper / / able tion 99-MISC) nter -0-)	nsated — see the	e instru- efits, mploye and nsation	e (e) Estimated amount of other compensation 0 0 0 0 0
	Total program service expenses (add lines 28a through 31a) List of Officers, Directors, Trustees, and Key Er Check if the organization used Schedule O to respond (a) Name and title ELISSA GIFFORD PRESIDENT EMILY ALLEN VICE PRESIDENT MARIE CONNOLLY TREASURER JESSICA FAY TRUSTEE BENJAMIN KRAUTER	nployees (list eacond to any question (b) Average hours per week devoted to position 2.50 2.50 15.00 1.00	h one even if non in this Part IV (c) Report compensation (Forms W-2/10)	ot comper/ able tion 99-MISC) nter -0-) 0	nsated — see the	e instru- efits, mploye and nsation	e (e) Estimated amount of other compensation 0 0 0 0 0 0 0 0 0
	Total program service expenses (add lines 28a through 31a) List of Officers, Directors, Trustees, and Key Er Check if the organization used Schedule O to response (a) Name and title ELISSA GIFFORD PRESIDENT EMILY ALLEN VICE PRESIDENT MARIE CONNOLLY TREASURER JESSICA FAY TRUSTEE BENJAMIN KRAUTER TRUSTEE	nployees (list eacond to any question (b) Average hours per week devoted to position 2.50 2.50 15.00 1.00	h one even if non in this Part IV (c) Report compensation (Forms W-2/10)	ot comper/ able tion 99-MISC) nter -0-) 0	nsated — see the	e instru- efits, mploye and nsation	e (e) Estimated amount of other compensation 0 0 0 0 0 0 0
	Total program service expenses (add lines 28a through 31a) List of Officers, Directors, Trustees, and Key Er Check if the organization used Schedule O to resp (a) Name and title ELISSA GIFFORD PRESIDENT EMILY ALLEN VICE PRESIDENT MARIE CONNOLLY TREASURER JESSICA FAY TRUSTEE BENJAMIN KRAUTER TRUSTEE WHITNEY LUCAS	nployees (list eacond to any question (b) Average hours per week devoted to position 2.50 2.50 15.00 1.00 1.00	h one even if non in this Part IV (c) Report compensation (Forms W-2/10)	ot comper / able tition 99-MISC) nter -0-)	nsated — see the	e instru- efits, mploye and nsation	e (e) Estimated amount of other compensation 0 0 0 0 0 0 0 0 0 0 0 0 0 0 0
	Total program service expenses (add lines 28a through 31a) List of Officers, Directors, Trustees, and Key Er Check if the organization used Schedule O to resp (a) Name and title ELISSA GIFFORD PRESIDENT EMILY ALLEN VICE PRESIDENT MARIE CONNOLLY TREASURER JESSICA FAY TRUSTEE BENJAMIN KRAUTER TRUSTEE WHITNEY LUCAS TRUSTEE	nployees (list eacond to any question (b) Average hours per week devoted to position 2.50 2.50 15.00 1.00 1.00	h one even if non in this Part IV (c) Report compensation (Forms W-2/10)	ot comper / able tition 99-MISC) nter -0-)	nsated — see the	e instru- efits, mploye and nsation	e (e) Estimated amount of other compensation 0 0 0 0 0 0 0 0 0
	Total program service expenses (add lines 28a through 31a) List of Officers, Directors, Trustees, and Key Er Check if the organization used Schedule O to resp (a) Name and title ELISSA GIFFORD PRESIDENT EMILY ALLEN VICE PRESIDENT MARIE CONNOLLY TREASURER JESSICA FAY TRUSTEE BENJAMIN KRAUTER TRUSTEE WHITNEY LUCAS TRUSTEE KIMBERLY ALLEN	nployees (list eacond to any question (b) Average hours per week devoted to position 2.50 2.50 15.00 1.00 1.00 1.00	h one even if non in this Part IV (c) Report compensation (Forms W-2/10)	ot comper / able tion 99-MISC) nter -0-)	nsated — see the	e instru- efits, mploye and nsation	e (e) Estimated amount of other compensation 0 0 0 0 0 0 0 0 0 0 0 0 0 0 0
	Total program service expenses (add lines 28a through 31a) List of Officers, Directors, Trustees, and Key Er Check if the organization used Schedule O to resp (a) Name and title ELISSA GIFFORD PRESIDENT EMILY ALLEN VICE PRESIDENT MARIE CONNOLLY TREASURER JESSICA FAY TRUSTEE BENJAMIN KRAUTER TRUSTEE WHITNEY LUCAS TRUSTEE KIMBERLY ALLEN TRUSTEE	nployees (list eacond to any question (b) Average hours per week devoted to position 2.50 2.50 15.00 1.00 1.00 1.00	h one even if non in this Part IV (c) Repense compense (Forms W-2/10) (if not paid, e	ot comper / able tion 99-MISC) nter -0-)	nsated — see the	e instru- efits, mploye and nsation	e (e) Estimated amount of other compensation 0 0 0 0 0 0 0 0 0 0 0 0 0
	Total program service expenses (add lines 28a through 31a) List of Officers, Directors, Trustees, and Key Er Check if the organization used Schedule O to respond (a) Name and title ELISSA GIFFORD PRESIDENT EMILY ALLEN VICE PRESIDENT MARIE CONNOLLY TREASURER JESSICA FAY TRUSTEE BENJAMIN KRAUTER TRUSTEE WHITNEY LUCAS TRUSTEE KIMBERLY ALLEN TRUSTEE KIMBERLY ALLEN TRUSTEE KIMBERLY ALLEN	nployees (list eacond to any question (b) Average hours per week devoted to position 2.50 2.50 15.00 1.00 1.00 1.00 1.00	h one even if non in this Part IV (c) Repense compense (Forms W-2/10) (if not paid, e	ot comper/ able tion 99-MISC) nter -0-) 0 0 0	nsated — see the	e instru- efits, mploye and nsation	e (e) Estimated amount of other compensation 0 0 0 0 0 0 0 0 0 0 0 0 0 0 0
	Total program service expenses (add lines 28a through 31a) List of Officers, Directors, Trustees, and Key Er Check if the organization used Schedule O to resp (a) Name and title ELISSA GIFFORD PRESIDENT EMILY ALLEN VICE PRESIDENT MARIE CONNOLLY TREASURER JESSICA FAY TRUSTEE BENJAMIN KRAUTER TRUSTEE WHITNEY LUCAS TRUSTEE KIMBERLY ALLEN TRUSTEE SALLY SAMBOR-HOLT LIBRARY DIRECTOR	nployees (list eacond to any question (b) Average hours per week devoted to position 2.50 2.50 15.00 1.00 1.00 1.00 1.00	h one even if non in this Part IV (c) Report compensa (Forms W-2/10) (if not paid, e	ot comper/ able tion 99-MISC) nter -0-) 0 0 0	nsated — see the contributions to e benefit plans, deferred compe	e instru- efits, mploye and nsation	e (e) Estimated amount of other compensation 0 0 0 0 0 0 0 0 0 0 0 0 0 0 0
	Total program service expenses (add lines 28a through 31a) List of Officers, Directors, Trustees, and Key Er Check if the organization used Schedule O to resp (a) Name and title ELISSA GIFFORD PRESIDENT EMILY ALLEN VICE PRESIDENT MARIE CONNOLLY TREASURER JESSICA FAY TRUSTEE BENJAMIN KRAUTER TRUSTEE WHITNEY LUCAS TRUSTEE KIMBERLY ALLEN TRUSTEE SALLY SAMBOR-HOLT LIBRARY DIRECTOR CONSTANCE BOUCHARD	nployees (list eacond to any question (b) Average hours per week devoted to position 2.50 2.50 15.00 1.00 1.00 1.00 1.00 40.00	h one even if non in this Part IV (c) Report compensa (Forms W-2/10) (if not paid, e	ot comper/ comper/ dable tion gg-MiSC) nter-0-) 0 0 0 0 0 0 0 0	nsated — see the contributions to e benefit plans, deferred compe	e instru- efits, mploye and nsation	e (e) Estimated amount of other compensation 0 0 0 0 0 0 0 0 0 0 0 0 0 0 0
	Total program service expenses (add lines 28a through 31a) List of Officers, Directors, Trustees, and Key Er Check if the organization used Schedule O to resp (a) Name and title ELISSA GIFFORD PRESIDENT EMILY ALLEN VICE PRESIDENT MARIE CONNOLLY TREASURER JESSICA FAY TRUSTEE BENJAMIN KRAUTER TRUSTEE WHITNEY LUCAS TRUSTEE KIMBERLY ALLEN TRUSTEE SALLY SAMBOR-HOLT LIBRARY DIRECTOR CONSTANCE BOUCHARD LIBRARY ASSISTANT	nployees (list eacond to any question (b) Average hours per week devoted to position 2.50 2.50 15.00 1.00 1.00 1.00 1.00 40.00	h one even if non in this Part IV (c) Report compensa (Forms W-2/10) (if not paid, e	ot comper/ comper/ dable tion gg-MiSC) nter-0-) 0 0 0 0 0 0 0 0	nsated — see the contributions to e benefit plans, deferred compe	e instru- efits, mploye and nsation	e (e) Estimated amount of other compensation 0 0 0 0 0 0 0 0 0 0 0 0 0 0 0
	Total program service expenses (add lines 28a through 31a) List of Officers, Directors, Trustees, and Key Er Check if the organization used Schedule O to resp (a) Name and title ELISSA GIFFORD PRESIDENT EMILY ALLEN VICE PRESIDENT MARIE CONNOLLY TREASURER JESSICA FAY TRUSTEE BENJAMIN KRAUTER TRUSTEE WHITNEY LUCAS TRUSTEE KIMBERLY ALLEN TRUSTEE SALLY SAMBOR-HOLT LIBRARY DIRECTOR CONSTANCE BOUCHARD LIBRARY ASSISTANT LISA ANN DAVISON	nployees (list eacond to any question (b) Average hours per week devoted to position 2.50 2.50 15.00 1.00 1.00 1.00 1.00 1.00 1.00	h one even if non in this Part IV (c) Report compensa (Forms W-2/10) (if not paid, e	ot comper () able tion 99-MISC) nter -0-) 0 0 0 0 0 0 10,700	nsated — see the contributions to e benefit plans, deferred compe	e instru- efits, mploye and nsation	e (e) Estimated amount of other compensation 0 0 0 0 0 0 0 0 0 0 0 0 0 0 0 0 0 0 0 0 0 0 0 0
	Total program service expenses (add lines 28a through 31a) List of Officers, Directors, Trustees, and Key Er Check if the organization used Schedule O to resp (a) Name and title ELISSA GIFFORD PRESIDENT EMILY ALLEN VICE PRESIDENT MARIE CONNOLLY TREASURER JESSICA FAY TRUSTEE BENJAMIN KRAUTER TRUSTEE WHITNEY LUCAS TRUSTEE KIMBERLY ALLEN TRUSTEE SALLY SAMBOR-HOLT LIBRARY DIRECTOR CONSTANCE BOUCHARD LIBRARY ASSISTANT LISA ANN DAVISON	nployees (list eacond to any question (b) Average hours per week devoted to position 2.50 2.50 15.00 1.00 1.00 1.00 1.00 1.00 1.00	h one even if non in this Part IV (c) Report compensa (Forms W-2/10) (if not paid, e	ot comper () able tion 99-MISC) nter -0-) 0 0 0 0 0 0 10,700	nsated — see the contributions to e benefit plans, deferred compe	e instru- efits, mploye and nsation	e (e) Estimated amount of other compensation 0 0 0 0 0 0 0 0 0 0 0 0 0 0 0 0 0 0 0 0 0 0 0 0
	Total program service expenses (add lines 28a through 31a) List of Officers, Directors, Trustees, and Key Er Check if the organization used Schedule O to resp (a) Name and title ELISSA GIFFORD PRESIDENT EMILY ALLEN VICE PRESIDENT MARIE CONNOLLY TREASURER JESSICA FAY TRUSTEE BENJAMIN KRAUTER TRUSTEE WHITNEY LUCAS TRUSTEE KIMBERLY ALLEN TRUSTEE SALLY SAMBOR-HOLT LIBRARY DIRECTOR CONSTANCE BOUCHARD LIBRARY ASSISTANT LISA ANN DAVISON	mployees (list eacond to any question (b) Average hours per week devoted to position 2.50 2.50 15.00 1.00 1.00 1.00 1.00 20.00 8.00	h one even if non in this Part IV (c) Report compensa (Forms W-2/10) (if not paid, e	ot comper () able tion 99-MISC) nter -0-) 0 0 0 0 0 0 10,700	nsated — see the contributions to e benefit plans, deferred compe	e instru- efits, mploye and nsation	e (e) Estimated amount of other compensation 0 0 0 0 0 0 0 0 0 0 0 0 0 0 0 0 0 0 0 0 0 0 0 0

				Yes	No
33	Did the organization engage in any significant activity not previously reported to the IRS? If "Yes," produced description of each activity in Schedule O		33		x
34	Were any significant changes made to the organizing or governing documents? If "Yes," attach a cor	••••••••••••••••••••••••••••••••••••••	. 33	-	A
	copy of the amended documents if they reflect a change to the organization's name. Otherwise, expl				1
	change on Schedule O (see instructions)		34		x
35a	Did the organization have unrelated business gross income of \$1,000 or more during the year from b	ousiness	. 34		22
	activities (such as those reported on lines 2, 6a, and 7a, among others)?		35a		x
b	If "Yes," to line 35a, has the organization filed a Form 990-T for the year? If "No," provide an explana	tion in Schedule O	35b		1
C	Was the organization a section 501(c)(4), 501(c)(5), or 501(c)(6) organization subject to section 6033	B(e) notice,			
	reporting, and proxy tax requirements during the year? If "Yes," complete Schedule C, Part III		35c		X
36	Did the organization undergo a liquidation, dissolution, termination, or significant disposition of net as	sets			
	during the year? If "Yes," complete applicable parts of Schedule N	*******	36		X
37a		37a			
b	Did the organization file Form 1120-POL for this year?	**************************	37b		X
38a	Did the organization borrow from, or make any loans to, any officer, director, trustee, or key employed				
i.	any such loans made in a prior year and still outstanding at the end of the tax year covered by this re	turn?	38a		X
b	If "Yes," complete Schedule L, Part II and enter the total amount involved	38b	_		
39	Section 501(c)(7) organizations. Enter:				
a	Initiation fees and capital contributions included on line 9	39a	-		
6 40a	Gross receipts, included on line 9, for public use of club facilities	39b	-		
-rua	Section 501(c)(3) organizations. Enter amount of tax imposed on the organization during the year und				
b	section 4911 ► ; section 4912 ► ; section 4955 Section 501(c)(3), 501(c)(4), and 501(c)(29) organizations. Did the organization engage in any section				
10	excess benefit transaction during the year, or did it engage in an excess benefit transaction in a prior				
	that has not been reported on any of its prior Forms 990 or 990-EZ? If "Yes," complete Schedule L, P		40b		x
C	Section 501(c)(3), 501(c)(4), and 501(c)(29) organizations. Enter amount of tax imposed	GILI	400		42
	on organization managers or disqualified persons during the year under sections 4912,				
	4955, and 4958	>			
d	Section 501(c)(3), 501(c)(4), and 501(c)(29) organizations. Enter amount of tax on line	. * \			
	40c reimbursed by the organization	>			
е	2 2 2 2 1 12 12 12 12 12 12 12 12 12 12	Iter			
	transaction? If "Yes," complete Form 8886-T		40e		X
41	List the states with which a copy of this return is filed ▶ None				
42a	The organization's books are in care of ▶ DB ACCOUNTING INC. 133 BRAND ROAD	Telephone no. ▶ 20	7-89	2-1	133
	Located at ▶ WINDHAM M	E ZIP+4 ▶ 04	062		
b	At any time during the calendar year, did the organization have an interest in or a signature or other a	uthority over	·····I	Yes	No
	a financial account in a foreign country (such as a bank account, securities account, or other financial	l account)?	42b		X
	If "Yes," enter the name of the foreign country: ▶				
	See the instructions for exceptions and filing requirements for FinCEN Form 114, Report of Foreign B	ank and			
	Financial Accounts (FBAR).				
С	At any time during the calendar year, did the organization maintain an office outside the U.S.?		42c		<u>X</u>
43	If "Yes," enter the name of the foreign country: ► Section 4947(a)(1) nonexempt charitable trusts filing Form 990-EZ in lieu of Form 1041 — Check her				. \Box
73			ni felomon	****	
	and enter the amount of tax-exempt interest received or accrued during the tax year	43		Yes	No
44a	Did the organization maintain any donor advised funds during the year? If "Yes," Form 990 must be			165	No
	completed instead of Form 990-EZ		44a	******	X
ь	Did the organization operate one or more hospital facilities during the year? If "Yes," Form 990 must i	oe			
	completed instead of Form 990-EZ		44b		X
C	Did the organization receive any payments for indoor tanning services during the year?		44c	-	X
d	If "Yes" to line 44c, has the organization filed a Form 720 to report these payments? If "No," provide a explanation in Schedule O	in .	44d		
45a	Did the organization have a controlled entity within the meaning of section 512/b)(13)?		45a		x
ь	Did the organization receive any payment from or engage in any transaction with a controlled entity with a controlled ent	ithin the	700		
	meaning of section 512(b)(13)? If "Yes," Form 990 and Schedule R may need to be completed instea				
	Form 990-EZ (see instructions)		45b	**********	X

والماروسين						
46	Did the	organization engage, directly or indirectly, in political	cartoa gn activité * Doet i	s on penell on OT IT COO		46 X
()(°-1000)	*****	lidates for public office? If "Yes," complete Schedule (, Fall	****************	**********	
Pa	n VI	Section 501(c)(3) organizations only All section 501(c)(3) organizations must answ	ver questions 47	-49b and 52, and co	omplete the tables	for lines
		50 and 51.				
		Check if the organization used Schedule O to	respond to any	question in this Par	t VI	<u>U</u>
						Yes No
47		organization engage in lobbying activities or have a s				37
	year? I	f "Yes," complete Schedule C, Part II		• • • • • • • • • • • • • • • • • • •		47 X
48	Is the d	organization a school as described in section 170(b)(1)(A)(ii)? If "Yes," co	omplete Schedule E		48 X
49a	Did the	organization make any transfers to an exempt non-cl	naritable related or	ganization?		
b	If "Yes	," was the related organization a section 527 organization	tion?			49b
50	Comple	ete this table for the organization's five highest compe	nsated employees	(other than officers, di	irectors, trustees and	i key
	employ	yees) who each received more than \$100,000 of comp	ensation from the	organization. If there is	s none, enter "None."	
			(b) Average	(c) Reportable	(d) Health benef	its, (a) Estimated amount of
		(a) Name and title of each employee	hours per week devoted to position	compensation (Forms W-2/1099-MISC	contributions to employments benefit plans, and deferred compens	other compensation
No	one					
	202 202 203 2/4/3					
		The state of the s				
			•		-	-
-						
	**** **** ***					
f	Total r	number of other employees paid over \$100,000		>		
51	Compl	lete this table for the organization's five highest compe	ensated independe	nt contractors who eac	ch received more tha	n
	\$100,0	000 of compensation from the organization. If there is	none, enter "None			
		(a) Name and business address of each independent con	tractor	(b) T	ype of service	(c) Compensation
No	one	is a paraw states pound and a contract of				
			gang gangga anang anang anang anang an			
***	*****	COMPANIE TO THE PARENT OF THE				
()	NEW YORKS MIN					

d	Total	number of other independent contractors each receivi	ng over \$100,000	🕨		
52	Did th	e organization complete Schedule A? Note. All section	n 501(c)(3) organia	zations must attach a		► (27 □
	comp	leted Schedule A				X Yes No
Und	er penalti	ies of perjury, I declare that I have examined this return, inclu	uding accompanying	schedules and statement	s, and to the best of my	/ knowledge and belief, it is
true,	, correct,	and complete. Declaration of preparer (other than officer) is	based on all informa	tion of which preparer has	s arry knowledge.	
					Detail	
Sig	jn	Signature of officer		PRESID	Date FNT	
He	re	ELISSA GIFFORD		F KEDID.		
		Type or print name and title	ronnende signaturé	\bigcirc	Date	PTIN
		Print/Type preparer's name	reparer's signature	Mallan		Check if
Pai	id	TABITHA C. SWANSON, CPA	ABITHA CLISWAL	MALLON	01/23/16	
Pre	eparer	Firm's name The Swanson Grou	p, LLC /		Firm's	EIN >
Us	e Only	Firm's address > 869 Main St Ste				
	.#?	Westbrook, ME 0	4092		Phone	
Ma	y the IR	S discuss this return with the preparer shown above?	See instructions .			Yes N
	-					F 000-F7 (20)

2015

If the same appear contains numbers on this form as it may be made public.

Open to Public Inspection

Section 1990.

		# Internation about Form MACE and its instructions is at www.irs.gov/for	m990.	bak						
		17 1 15 and entire 06/30/16								
	CPA	Comment of the second of the s		D Employer	identification number					
o sauce			1							
	degraye "	RAYMOND VILLAGE LIBRARY		32-0	157339					
	nia n	Room/sui	te	E Telephone	number					
	Star tea	P. O. BOX 297		207-	655-4283					
	Astronomica Astronomica	City or town, state or province, country, and ZIP or foreign postal code		F Group Ex	emption					
	e <u>co</u> lica:	RAYMOND ME 04071		Number	•					
G	Accou	Inting Method: X Cash Accrual Other (specify) ▶	Check	▶ X if th	e organization is not					
	Webs	ite: > WWW.RAYMONDVILLAGELIBRARY.ORG		ed to attach						
J	Tax-ex	tempt status (check only one) — X 501(c)(3) 501(c)() ◀ (insert no.) 4947(a)(1) or 527			Z, or 990-PF).					
K	Form	of organization: X Corporation Trust Association Other								
L	Add lin	es 5b, 6c, and 7b to line 9 to determine gross receipts. If gross receipts are \$200,000 or more, or if total assets								
		umn (B) below) are \$500,000 or more, file Form 990 instead of Form 990-EZ	ozny progradenomanie-o	▶ \$	110,233					
	art I									
200200		Check if the organization used Schedule O to respond to any question in this Part I								
	1	Contributions eithe counts and similar amounts associated		T 1	97,635					
	2	Program service revenue including government fees and contracts		2	4,575					
	3	Membership dues and assessments		3	2,010					
	4	Investment income	*******	4	1,880					
	5a	Gross amount from sale of assets other than inventory 5a	en e	-	2/000					
	b	Less: cost or other basis and sales expenses 5b	·	-						
	c	Gain or (loss) from sale of assets other than inventory (Subtract line 5b from line 5a)		5c						
	6	Gaming and fundraising events		30						
	а									
0	4	\$15,000)								
Revenue	b	Gross income from fundraising events (not including \$ of contributions		-						
eve		from fundraising events (not including a contributions from fundraising events reported on line 1) (attach Schodule G if the								
02		sum of such gross income and contributions exceeds \$15,000)			4					
		Less: direct expenses from gaming and fundraising events 6c		-						
	C	The state of the s		-						
	d	line 6c)		6.4						
	7a			6d						
	b	Gross sales of inventory, less returns and allowances 7a Less: cost of goods sold 7b		-						
		Gross profit or (loss) from sales of inventory (Subtract line 7b from line 7a)		7.						
	8 8	Other revenue (describe in Schedule (1)		7c 8	6,143					
	0	Other revenue (describe in Schedule O) Total revenue. Add lines 1, 2, 3, 4, 5c, 6d, 7c, and 8		9	110,233					
\dashv	10	Grants and similar amounts paid (list in Schedula (1)		10	110,433					
	11	Grants and similar amounts paid (list in Schedule O) Benefits paid to or for members		11						
	12			12	72,156					
Expenses	13	Salaries, other compensation, and employee benefits Professional fees and other payments to independent contractors		13	1,500					
ien.		Company root utilities and maintenance	*******	14	9,520					
X	14 15	Occupancy, rent, utilities, and maintenance		15	3,340					
-		Printing, publications, postage, and shipping	escentia e		40,122					
1	16 17	Other expenses (describe in Schedule O)		16	123,298					
\dashv		Total expenses. Add lines 10 through 16			-13,065					
S	18	Excess or (deficit) for the year (Subtract line 17 from line 9)	Kale Sanda S	18	-13,003					
SSE	19	Net assets or fund balances at beginning of year (from line 27, column (A)) (must agree with		40	252 004					
Net Assets	20	end-of-year figure reported on prior year's return)		19	252,894					
2	20	Other changes in net assets or fund balances (explain in Schedule O)	<u></u>	20	-4,432					
For	21 Paner	Net assets or fund balances at end of year. Combine lines 18 through 20 work Reduction Act Notice, see the separate instructions.		21	235,397					
U	aper	work neededlos Act notice, see the separate instructions.			Form 990-EZ (2015)					

Check if the organization used Schedule O		question in this Part I			X
		Contract to the contract of th	inning of year		(B) End of year
22 Cash, savings, and investments			133,271	22	117,166
23 Land and buildings			121,635	23	118,212
24 Other assets (describe in Schedule O)			0	24	19
25 Total assets		No.	254,906	25	235,397
26 Total liabilities (describe in Schedule O)			2,012	26	0
27 Net assets or fund balances (line 27 of column (B) must ag	ree with line 21)		252,894	27	235,397
Part III Statement of Program Service Accor Check if the organization used Schedule O What is the organization's primary exempt purpose?			i mmi	(Req	Expenses juired for section
SEE SCHEDULE O					c)(3) and 501(c)(4)
Describe the organization's program service accomplishments for as measured by expenses. In a clear and concise manner, descri persons benefited, and other relevant information for each progra	be the services pro-			orga othe	nizations; optional for rs.)
28 LIBRARY SERVICES AS STATED IN MISSION.					
		*** *** *** ****	ة يستقة فاءة وووووو		101 200
(Grants \$) If this amount includes 29		The state of the s		28a	121,398
29	3	N. 85°			
, W		granica de la composición dela composición de la composición de la composición de la composición dela composición de la composición dela composición dela composición de la composición de la composición de la composición dela composición		29a	
(Grants \$) If this amount includes 30				29a	
(Grants \$) If this amount includes	foreign grants che	ck here	N []	30a	. ""
31 Other program services (describe in Schedule O)				302	
(Grants \$) If this amount includes	foreign grants, che			31a	404 200
32 Total program service expenses (add lines 28a through 31a	3)	· · · · · · · · · · · · · · · · · · ·		32	121,398
Part IV List of Officers, Directors, Trustees, and Key Check if the organization used Schedule O to res	E mployees (list eac	n one even if not compe n in this Part IV	nsated — see the	e instruc	tions for Part IV)
(a) Name and title	(b) Average hours per week devoted to position	(c) Reportable compensation (Forms W-2/1099-MISC) (if not paid, enter -0-)	(d) Heath ben contributions to e benefit plans, deferred compe	efits, mployee and	
EMILY ALLEN	2.50	0		0	
PRESIDENT	2.50				
KIMBERLY ALLEN VICE PRESIDENT	2.50	0		0	
SHIELA BOURQUE TREASURER	15.00	0		0	l c
LEIGH WALKER	20.00				
SECRETARY	2.50	0		0	(
WHITNEY LUCAS TRUSTEE	1.00	0		0	
MARGARET THORNTON TRUSTEE	1.00	o		0	
LOUISE LESTER					, w
TRUSTEE SALLY SAMBOR-HOLT	1.00	0		0	
LIBRARY DIRECTOR	40.00	41,690	*:	0	
CONSTANCE BOUCHARD	20.00	11,812		. 0	
LIBRARY ASSISTANT		1	1		
LISA ANN DAVISON		2 064		^	
	8.00	3,864		0	(
LISA ANN DAVISON		3,864		0	
LISA ANN DAVISON		3,864	1 100	0	(

			Yes	No
2000	the large color or gape in any approximation activity not previously reported to the IRS? If "Yes," provide a			00170
	personal designation of State 0	33		<u> </u>
	the arganizing or governing documents? If "Yes," attach a conformed			
	the reflect a change to the organization's name. Otherwise, explain the			
		34		X
350	The tree organization have unrelated business gross income of \$1,000 or more during the year from business			
	activities (such as those reported on lines 2, 6a, and 7a, among others)?	35a		X
ъ	If "Yes," to line 35a, has the organization filed a Form 990-T for the year? If "No," provide an explanation in Schedule O	35b		
c	Was the organization a section 501(c)(4), 501(c)(5), or 501(c)(6) organization subject to section 6033(e) notice,	1		
	reporting, and proxy tax requirements during the year? If "Yes," complete Schedule C, Part III	35c		X
36	Did the organization undergo a liquidation, dissolution, termination, or significant disposition of net assets	10000		
	during the year? If "Yes," complete applicable parts of Schedule N	36		X
37a	Enter amount of political expenditures, direct or indirect, as described in the instructions	_		72
b	Did the organization file Form 1120-POL for this year?	37b		X
38a	Did the organization borrow from, or make any loans to, any officer, director, trustee, or key employee or were			7.7
	any such loans made in a prior year and still outstanding at the end of the tax year covered by this return?	38a		X
b	If "Yes," complete Schedule L, Part II and enter the total amount involved 38b	-		
39	Section 501(c)(7) organizations. Enter:			
а	Initiation fees and capital contributions included on line 9	_		
b	Gross receipts, included on line 9, for public use of club facilities 39b	-		
40a	Section 501(c)(3) organizations. Enter amount of tax imposed on the organization during the year under:			
	section 4911; section 4912; section 4955			
b	Section 501(c)(3), 501(c)(4), and 501(c)(29) organizations. Did the organization engage in any section 4958			
	excess benefit transaction during the year, or did it engage in an excess benefit transaction in a prior year			
	that has not been reported on any of its prior Forms 990 or 990-EZ? If "Yes," complete Schedule L, Part I	40b		X
C	Section 501(c)(3), 501(c)(4), and 501(c)(29) organizations. Enter amount of tal imposed			
	on organization managers or disqualified persons during the year under sections 4912,			
	4955, and 4958			
d	Section 501(c)(3), 501(c)(4), and 501(c)(29) organizations. Enter arround of tax on line			
	40c reimbursed by the organization			
е	All organizations. At any time during the tax year, was the organization a party to a prohibited tax shelter			
	transaction? If "Yes," complete Form 8886-T	40e		X
41	List the states with which a copy of this return is filed NONE			
42a	The organization's books are in care of ▶ DB ACCOUNTING INC. Telephone no. ▶ 20	7-89	2-1	.133
	133 BRAND ROAD	-		
	Located at ▶ windham ME ZIP + 4 ▶ 04	062		
b	At any time during the calendar year, did the organization have an interest in or a signature or other authority over		Yes	
	a financial account in a foreign country (such as a bank account, securities account, or other financial account)?	42b		X
	If "Yes," enter the name of the foreign country: ▶			
	See the instructions for exceptions and filing requirements for FinCEN Form 114, Report of Foreign Bank and			
	Financial Accounts (FBAR).			
C	At any time during the calendar year, did the organization maintain an office outside the U.S.?	42c		X
	If "Yes," enter the name of the foreign country: ▶			
43	Section 4947(a)(1) nonexempt charitable trusts filing Form 990-EZ in lieu of Form 1041 — Check here			
	and enter the amount of tax-exempt interest received or accrued during the tax year		12-	1
		*********	Yes	No
44a	Did the organization maintain any donor advised funds during the year? If "Yes," Form 990 must be			
	completed instead of Form 990-EZ	44a) 8: 8: 8: 8: 8: 8: 8: 8: 8: 8: 8: 8: 8: 8	X
b	Did the organization operate one or more hospital facilities during the year? If "Yes," Form 990 must be			
	completed instead of Form 990-EZ		_	X
C	Did the organization receive any payments for indoor tanning services during the year?	440	:	X
d	If "Yes" to line 44c, has the organization filed a Form 720 to report these payments? If "No," provide an			
	explanation in Schedule O	440	4	+
45a	Did the organization have a controlled entity within the meaning of section 512(b)(13)?	45a		X
b	Did the organization receive any payment from or engage in any transaction with a controlled entity within the			
	meaning of section 512(b)(13)? If "Yes," Form 990 and Schedule R may need to be completed instead of			
	Form 990-EZ (see instructions)	45b		X
-		- 01	OA E	1004=

			VI S. RELEASEDAD.	The section of the section of		Amazona de	Yes	No
		organization engage, directly or indirectly, in political didates for public office? If "Yes," complete Schedule (46		x
	t VI	Section 501(c)(3) organizations only All section 501(c)(3) organizations must answ 50 and 51.	a Arat Bressan -	LIK (80948) et leen sy 750 -			BY.	1.00.0
		Check if the organization used Schedule O to	o respond to any	question in this P	art VI			
47	Did the	organization engage in lobbying activities or have a	section 501(h) elec	tion in effect during t	he tax	r	Yes	No
	year? If	f "Yes," complete Schedule C, Part II						X
		organization a school as described in section 170(b)(1					+	X
		e organization make any transfers to an exempt non-c " was the related organization a section 527 organiza	V7			405	+	A
		ete this table for the organization's five highest compe			directors, trustees and key			
	employ	ees) who each received more than \$100,000 of comp	pensation from the	organization. If there				
		(a) Name and title of each employee	(b) Average hours per week devoted to position	(c) Reportable compensation (Forms W-2/1099-MI	(d) Health benefits, contributions to employee benefit plans, and deferred compensation	(e) Estimate other co		
NO	NE							
(6 (8) 4 (8)				<u> </u>				
					4			
: *: *: *: *: *								
51	Comple	number of other employees paid over \$100,000 ete this table for the organization's five highest compe 00 of compensation from the organization. If there is			ach received more than		ě	
		(a) Name and business address of each independent con	tractor	(b)	Type of service	(c) Comp	ensatior	1
NON	Œ	13.10.1 (1) 13.1 (1) 14.1 (1) 14.1 (1) 14.1 (1) 14.1 (1) 14.1 (1) 14.1 (1) 14.1 (1) 14.1 (1) 14.1 (1) 14.1 (1)	003 64 EG 03 F9E03					
*****	100 1028	Example of the control of the contro						
				000 2000 0000		(2) (A) (A) (A) (A) (A) (A) (A) (A) (A) (A	nextor-	
			ERAKH EVAKHHETERA	********				
	2 - 100000 1000	number of other independent contractors each receiving	MAC 1 1 1 1 1	>				
52		e organization complete Schedule A? Note: All section sted Schedule A	n 501(c)(3) organiz	ations must attach a		▶ X Ye	sП	No
Under	penaltie	s of perjury, I declare that I have examined this return, inclu	ding accompanying s	chedules and statemen	its, and to the best of my know			
true, c	orrect, a	and complete. Declaration of preparer (other than officer) is b	ased on all informati	on of which preparer ha	as any knowledge.			-
Sign		Signature of officer		VI. SANGORA	Date			
Here		SHIELA BOURQUE	-	TREASU	RER			
		Type or print name and title Print/Type preparer's name	eparer's signature	1 1	Date	PTI	N	
Paid	- 1	MICHAEL J. LAWSURE, CPA	Ment of	ander	Chec	ck if	018295	57
Prep	resistance in the	Firm's name THE SWANSON GROUP	, LEC		Firm's EIN	46-13		
Use	Only	Firm's address > 869 MAIN ST STE	L000/			00= ==		^^
Mari	the IDO	WESTBROOK, ME 04 discuss this return with the preparer shown above?	1092-2867		Phone no.	207-370)-34 Yes	90 No
iviay	uie IKS	uiscuss this return with the preparer shown above?	Jee manuchons		······	Form Q		

Under section 501(c), 527, or 4947(a)(1) of the Internal Revenue Code (except private foundations)

Do not enter social security numbers on this form as it may be made public.

ation shout Form 900.F7 and its instructions is at usual irs gov/form900

Open to Public Inspection

Department of the Treasury Internal Revenue Service

-		enue Service	ar year, or tax year beginning 07/01/16, and ending 06/30/1				
A	For the						
В	Check if a	applicable:	D Employer identification number				
П	Address o	change	ł				
П	Name cha	ange	RAYMOND VILLAGE LIBRARY			32-	0157339
П	Initial retu	ım T	Number and street (or P.O. box, if mail is not delivered to street address)	Room/suite	F		one number
H	Final retu	rm/terminated	P. O. BOX 297		-	37	-655-4283
H	Amended		City or town, state or province, country, and ZIP or foreign postal code		+=		
Н		on pending	RAYMOND ME 04071		ľ	27	Exemption
\Box				I ti ob		Numbe	
G		nting Method:					the organization is not
1			.RAYMONDVILLAGELIBRARY.ORG				ch Schedule B
				27 (Fo	orm 9	90, 990-	EZ, or 990-PF).
		f organization:					
			to line 9 to determine gross receipts. If gross receipts are \$200,000 or more, or if total asset				
THEFT	MAKAKANAKAKAKA	CV.	e \$500,000 or more, file Form 990 instead of Form 990-EZ				137,616
	art I		ie, Expenses, and Changes in Net Assets or Fund Balances (s				
		Check if	the organization used Schedule O to respond to any question in this Par	rt I			
	1		ifts, grants, and similar amounts received			1	118,877
	2	Program serv	ice revenue including government fees and contracts			2	17,178
	3	Membership	dues and assessments			3	
	4	Investment in				4	1,561
	5a		t from sale of assets other than inventory 5a	R.			
	b	Less: cost or	other basis and sales expenses 5b	1			
	C	Gain or (loss) fr	om sale of assets other than inventory (Subtract line 5b from line 5a)			5c	
	6		rundraising events		1.1.4		·
		R 25.	e from gaming (attach Schedule G if greater that				
60	а	raccon bosses					
Revenue			e from fundraising events (not including \$ of contribution)				
946	В						
or			ing events reported on line 1) (attach Schodule G if the				
			gross income and contributions exceeds \$15,000) 6b				
	C		xpenses from gaming and fundraising events 6c				
	d		r (loss) from gaming and fundraising events (add lines 6a and 6b and subtract				
				- 3040404 3040404 5040418 804	***	6d	
	7a		of inventory, less returns and allowances 7a				
	b	Less: cost of	goods sold 7b		-		
	C		or (loss) from sales of inventory (Subtract line 7b from line 7a)			7c	
	8	Other revenu	e (describe in Schedule O)			8	
	9	Total revenu	e. Add lines 1, 2, 3, 4, 5c, 6d, 7c, and 8			9	137,616
	10	Grants and s	milar amounts paid (list in Schedule O)			10	
	11	Benefits paid	to or for members		nerere	11	
60	12	Salaries, other	er compensation, and employee benefits			12	59,642
186	13	Professional	fees and other payments to independent contractors			13	1,055
Expenses	14	Occupancy,	ent, utilities, and maintenance			14	14,746
ŭ	15	Printing, pub	ications, postage, and shipping			15	
	16	Other expens	ses (describe in Schedule O)			16	28,096
	17	Total expen	ses. Add lines 10 through 16			17	103,539
-	18		eficit) for the year (Subtract line 17 from line 9)			18	34,077
ets	19		r fund balances at beginning of year (from line 27, column (A)) (must agree with	*****	5.6m		
588			igure reported on prior year's return)			19	235,397
Net Assets	20	Other change	es in net assets or fund balances (explain in Schedule O)	*****		20	12,502
ž	21		fund balances at end of year. Combine lines 18 through 20			21	281,976
For			on Act Notice, see the separate instructions.	*********			Form 990-EZ (2016)
							, , , , , , , , , , , , , , , , , , , ,

	33	Did the organization				
	-	and organization engage in any significant activity not provided	ovide a		TYES	TN
	34				- Land	
		Were any significant changes made to the organizing or governing documents? If "Yes," attach a co	nformed	33	-	X
		copy of the amended documents if they reflect a change to the organization's name. Otherwise, explication on Schedule O (see instructions)	ain the			
	35a					97.00
		difficiated pusifiess dross income of \$4 000	usiness	34		X
	b	activities (such as those reported on lines 2, 6a, and 7a, among others)?				-
	c	If "Yes," to line 35a, has the organization filed a Form 990-T for the year? If "No," provide an explana Was the organization a section 501(c)(4), 501(c)(5), or 501(c)(6) organization	tion in Schedule O	35a		X
	-	Was the organization a section 501(c)(4), 501(c)(5), or 501(c)(6) organization subject to section 6033 reporting, and proxy tax requirements during the year? If "Yes," complete 0.	(e) notice	35b		
	36	reporting, and proxy tax requirements during the year? If "Yes," complete Schedule C, Part III	(-), 110000,			99
		Samuel and a liquidation dissolution tormination	sets	35c	-+	X
3	7a					90
	b	Enter amount of political expenditures, direct or indirect, as described in the instructions Did the organization file Form 1120-POL for this year?	37a	36		X
3	8a			276		32
		Did the organization borrow from, or make any loans to, any officer, director, trustee, or key employee any such loans made in a prior year and still outstanding at the	or were	37b		X
	b	any such loans made in a prior year and still outstanding at the end of the tax year covered by this ret ["Yes," complete Schedule L, Part II and enter the total amount involved	um?	20-		37
3	9	Section 501(c)(7) organizations. Enter:	38b	38a		X
	а	Initiation fees and capital contributions included on line 9				
	b	Gross receipts, included on line 9 for public use of state to the state of state of state to the state of state	39a			
40)a		39b			
		Section 501(c)(3) organizations. Enter amount of tax imposed on the organization during the year under section 4911	er:			
	b	section 4911 ; section 4912 ; section 4912 ; section 501(c)(3), 501(c)(4), and 501(c)(29) organizations. Did the organization engage in any section excess benefit transaction during the year or did it excess.				
		excess benefit transaction during the year, or did it engage in an excess benefit transaction in a prior year.	4958			
			ear			
			ήI	40b	13	ζ
		salar managers of disqualified persons during the week and				<u></u>
		1000				
	d	Section 501(c)(3), 501(c)(4), and 501(c)(29) organizations. Enter organizations				
		To Tollhoursed by the Organization				
•)	All organizations. At any time during the tax year, was the organizations.				
		,	r			
41	ŧ	List the states with which a copy of this return is filed NONE	4	0e	X	****
42a	1 7	The organization's books are in care of ▶ DB ACCOUNTING INC.				
		133 BRAND ROAD	Telephone no. ▶ 207 -	892-	113	3
	L	ocated at ▶ windham	710 3 4 5 6 6 6 6			
D		At any time during the calendar year, did the organization have an interest in or a signature or other auth	ZIP+4▶ 0406	2		
	a	financial account in a foreign country (such as a bank account, securities account, or other financial account, or other financial account, securities account, or other financial account.	count/2	Ye		
	S	Tes," enter the name of the foreign country:	Count)? 42	2b	X	-
	F	ee the instructions for exceptions and filing requirements for FinCEN Form 114, Report of Foreign Banl inancial Accounts (FBAR).	and			
e						
	îf	t any time during the calendar year, did the organization maintain an office outside the United States? "Yes," enter the name of the foreign country:	42		X	*
43			72	6	A	-
	ar	ection 4947(a)(1) nonexempt charitable trusts filing Form 990-EZ in lieu of Form 1041 — Check here and enter the amount of tax-exempt interest received or accrued during the tax year.			N [7
		and enter the amount of tax-exempt interest received or accrued during the tax year	43	RSS's seens		
44a		the organization maintain any donor advised funds during the year? If "Yes," Form 990 must be		Yes	No	_
	CO	impleted instead of Form 990-EZ		165	NO	8
b	Di	d the organization operate one or more boonied to situ	44	a	X	8
	00	mpleted instead of Form 990 E7				3
c	Die	mpleted instead of Form 990-EZ d the organization receive any payments for indoor tanning services during the year?		h	X	Š.
ď		Yes" to line 44c has the agreement of			X	-
		The provide an				
45a	Dk	planation in Schedule O		d		20
	De	the organization receive any payment from or engage in any to section 512(b)(13)?	45a		X	ī.
	= e	abing of section 512(b)(13)? If "Yes," Form 990 and Schedule R may need to be completed instead of	the			
	For	= 990-EZ (see instructions)				
A.A.				7	X	
			- Annual Control of the Control of t	AND DESCRIPTION OF THE PERSON NAMED IN	-	

		(A) Be	ginning of year		(B) End of year
22 Cash, savings, and investments			117,166	22	148,801
23 Land and buildings			118,212	23	133,175
24 Other assets (describe in Schedule O)			19	24	
25 Total assets			235,397	25	281,976
26 Total liabilities (describe in Schedule O)			0	26	0
27 Net assets or fund balances (line 27 of column (B) must agr	ee with line 21)		235,397	27	281,976
Part III Statement of Program Service Accom	•		And the second s		
Check if the organization used Schedule O t	o respond to any	question in this Part	III X		Expenses
What is the organization's primary exempt purpose?				(Re	quired for section
SEE SCHEDULE O				501	(c)(3) and 501(c)(4)
Describe the organization's program service accomplishments for		And the same of th		orga	anizations; optional for
as measured by expenses. In a clear and concise manner, describ		vided, the number of		othe	ers.)
persons benefited, and other relevant information for each program	n title.		ANNUAL CONTRACTOR OF THE STREET		*
28 LIBRARY SERVICES AS STATED IN MISSION.					
•		LA ESTAS DELA LELIZAREA AREA AREA			
181103163163164-0					
(Grants \$) If this amount includes	foreign grants, che	ck here		28a	98,186
29		***********			
1507601601600000000000000000000000000000		• ******* ***** ***** ***** ****			
(Grants \$) If this amount includes	foreign grants, che	ck here		29a	
30					
		Q		270.4	
		$\mathcal{O}_{\mathcal{I}}$		1	
(Grants \$) If this amount includes	foreign grants, ch	Ck nere		30a	
31 Other program services (describe in Schedule O)	.	<u> </u>			
(Grants \$) If this amount includes		ck here		31a	
32 Total program service expenses (add lines 28a through 31a				32	98,186
Total program service expenses (and mice zea amough ora					
Part IV List of Officers, Directors, Trustees, and Key E Check if the organization used Schedule O to resp	mplotees (list eac	h one even if not compe n in this Part IV	ensated — see the	instruc	ctions for Part IV)
Part IV List of Officers, Directors, Trustees, and Key E Check if the organization used Schedule O to response	mplotees fist each	(c) Reportable	(d) Health hen	efite	
Part IV List of Officers, Directors, Trustees, and Key E Check if the organization used Schedule O to resp (a) Name and title	mployees fist each	compensation (Forms W-2/1099-MISC)	(d) Health ben contributions to e benefit plans,	efits, mployee and	
Part IV List of Officers, Directors, Trustees, and Key E Check if the organization used Schedule O to response (a) Name and title	mplotees fist each	(c) Reportable compensation	(d) Health ben	efits, mployee and	(e) Estimated amount of
Check if the organization used Schedule O to responsible SHIELA BOURQUE	mplotes fist eac ond to any question M Average kours per week devoted to position	compensation (Forms W-2/1099-MISC)	(d) Health ben contributions to e benefit plans,	efits, mployee and nsation	(e) Estimated amount of
List of Officers, Directors, Trustees, and Key E Check if the organization used Schedule O to resp (a) Name and title SHIELA BOURQUE PRESIDENT	mployees fist each	compensation (Forms W-2/1099-MISC)	(d) Health ben contributions to e benefit plans,	efits, mployee and	(e) Estimated amount of
List of Officers, Directors, Trustees, and Key E Check if the organization used Schedule O to resp (a) Name and title SHIELA BOURQUE PRESIDENT PAUL CULLINAN	mplotes fist each ond to any question Average bours per week devoted to position	compensation (Forms W-2/1099-MISC)	(d) Health ben contributions to e benefit plans,	efits, mployee and nsation	(e) Estimated amount of other compensation
Check if the organization used Schedule O to respond to the companization used	mplotes fist eac ond to any question M Average kours per week devoted to position	compensation (Forms W-2/1099-MISC)	(d) Health ben contributions to e benefit plans,	efits, mployee and nsation	(e) Estimated amount of
List of Officers, Directors, Trustees, and Key E Check if the organization used Schedule O to resp (a) Name and title SHIELA BOURQUE PRESIDENT PAUL CULLINAN VICE PRESIDENT JANET WALKER	Apployed Mist each one to any question of Average abouts per week devoted to position 2.50	(c) Reportable compensation (Forms W-2/1099-MISC) (If not paid, enter -0-)	(d) Health ben contributions to ei benefit plans, deferred comper	efits, mployee and nsation	(e) Estimated amount of other compensation 0
Check if the organization used Schedule O to respond to the companization used	mplotes fist each ond to any question Average bours per week devoted to position	compensation (Forms W-2/1099-MISC)	(d) Health ben contributions to ei benefit plans, deferred comper	efits, mployee and nsation	(e) Estimated amount of other compensation
Check if the organization used Schedule O to respond to the companization used	Apploped fist each one to any question of Average arours per week devoted to position 2.50 2.50 2.50	(c) Reportable compensation (Forms W-2/1099-MISC) (if not paid, enter -0-)	(d) Health ben contributions to ei benefit plans, deferred comper	efits, mployee and sation	(e) Estimated amount of other compensation 0 0
Check if the organization used Schedule O to respond to the composition of the compositio	Apployed Mist each one to any question of Average abouts per week devoted to position 2.50	(c) Reportable compensation (Forms W-2/1099-MISC) (If not paid, enter -0-)	(d) Health ben contributions to ei benefit plans, deferred comper	efits, mployee and nsation	(e) Estimated amount of other compensation 0
Check if the organization used Schedule O to respond to the control of the contro	Apployees fist each one to any question of the Average arours per week devoted to position 2.50 2.50 2.50 15.00	(c) Reportable compensation (Forms W-2/1099-MISC) (if not paid, enter -0-)	(d) Health ben contributions to ei benefit plans, deferred comper	efits, mployee and nsation 0	(e) Estimated amount of other compensation 0 0 0
Check if the organization used Schedule O to respond to the composition of the compositio	Apploped fist each one to any question of Average arours per week devoted to position 2.50 2.50 2.50	(c) Reportable compensation (Forms W-2/1099-MISC) (If not paid, enter -0-)	(d) Health ben contributions to ei benefit plans, deferred comper	efits, mployee and sation	(e) Estimated amount of other compensation 0 0
Check if the organization used Schedule O to respond to the control of the contro	mplotes fist each one to any question of Average abouts per week devoted to position 2.50 2.50 2.50 2.50 2.50	(c) Reportable compensation (Forms W-2/1099-MISC) (If not paid, enter -0-)	(d) Health ben contributions to ei benefit plans, deferred comper	efits, mployee and nsation 0	(e) Estimated amount of other compensation 0 0 0 0
Check if the organization used Schedule O to respond to the composition of the compositio	Apployees fist each one to any question of the Average arours per week devoted to position 2.50 2.50 2.50 15.00	(c) Reportable compensation (Forms W-2/1099-MISC) (if not paid, enter -0-)	(d) Health ben contributions to ei benefit plans, deferred comper	efits, mployee and nsation 0 0 0 0 0	(e) Estimated amount of other compensation 0 0 0
Check if the organization used Schedule O to respond to the organization	Applotes fist each ont to any question of the property of the	(c) Reportable compensation (Forms W-2/1099-MISC) (if not paid, enter -0-)	(d) Health ben contributions to ei benefit plans, deferred comper	efits, mployee and nsation 0 0 0 0 0	(e) Estimated amount of other compensation 0 0 0 0
Check if the organization used Schedule O to respond to the organization	mplotes fist each one to any question of Average abouts per week devoted to position 2.50 2.50 2.50 2.50 2.50	(c) Reportable compensation (Forms W-2/1099-MISC) (if not paid, enter -0-)	(d) Health ben contributions to ei benefit plans, deferred comper	effits, mployee and nsation 0 0 0 0	(e) Estimated amount of other compensation 0 0 0 0 0
Check if the organization used Schedule O to respond to the organization	Applotes fist each ont to any question of the any question of Average arours per week devoted to position 2.50 2.50 2.50 2.50 2.50 2.50 2.50	(c) Reportable compensation (Forms W-2/1099-MISC) (if not paid, enter -0-)	(d) Health ben contributions to ei benefit plans, deferred comper	effits, mployee and nsation 0 0 0 0	(e) Estimated amount of other compensation 0 0 0 0 0
Check if the organization used Schedule O to respond to the organization	Applotes fist each ont to any question of the any question of Average arours per week devoted to position 2.50 2.50 2.50 2.50 2.50 2.50 2.50	(c) Reportable compensation (Forms W-2/1099-MISC) (if not paid, enter -0-)	(d) Health ben contributions to ei benefit plans, deferred comper	effits, mployee and nsation 0 0 0 0	(e) Estimated amount of other compensation 0 0 0 0 0
Check if the organization used Schedule O to respond to the organization	Applotes fist each ont to any question of the any question of Average arours per week devoted to position 2.50 2.50 2.50 2.50 2.50 2.50 2.50	(c) Reportable compensation (Forms W-2/1099-MISC) (if not paid, enter -0-)	(d) Health ben contributions to ei benefit plans, deferred comper	effits, mployee and nsation 0 0 0 0	(e) Estimated amount of other compensation 0 0 0 0 0
Check if the organization used Schedule O to respond to the organization	Applotes fist each ont to any question of the any question of Average arours per week devoted to position 2.50 2.50 2.50 2.50 2.50 2.50 2.50	(c) Reportable compensation (Forms W-2/1099-MISC) (if not paid, enter -0-)	(d) Health ben contributions to ei benefit plans, deferred comper	effits, mployee and nsation 0 0 0 0	(e) Estimated amount of other compensation 0 0 0 0 0
Check if the organization used Schedule O to respond to the organization	Applotes fist each ont to any question of the any question of Average arours per week devoted to position 2.50 2.50 2.50 2.50 2.50 2.50 2.50	(c) Reportable compensation (Forms W-2/1099-MISC) (if not paid, enter -0-)	(d) Health ben contributions to ei benefit plans, deferred comper	effits, mployee and nsation 0 0 0 0	(e) Estimated amount of other compensation 0 0 0 0 0
Check if the organization used Schedule O to respond to the organization	Applotes fist each ont to any question of the any question of Average arours per week devoted to position 2.50 2.50 2.50 2.50 2.50 2.50 2.50	(c) Reportable compensation (Forms W-2/1099-MISC) (if not paid, enter -0-)	(d) Health ben contributions to ei benefit plans, deferred comper	effits, mployee and nsation 0 0 0 0	(e) Estimated amount of other compensation 0 0 0 0 0
Check if the organization used Schedule O to respond to the organization	Applotes fist each ont to any question of the any question of Average arours per week devoted to position 2.50 2.50 2.50 2.50 2.50 2.50 2.50	(c) Reportable compensation (Forms W-2/1099-MISC) (if not paid, enter -0-)	(d) Health ben contributions to ei benefit plans, deferred comper	effits, mployee and nsation 0 0 0 0	(e) Estimated amount of other compensation 0 0 0 0 0
Check if the organization used Schedule O to respond to the organization	Applotes fist each ont to any question of the any question of Average arours per week devoted to position 2.50 2.50 2.50 2.50 2.50 2.50 2.50	(c) Reportable compensation (Forms W-2/1099-MISC) (if not paid, enter -0-)	(d) Health ben contributions to ei benefit plans, deferred comper	effits, mployee and nsation 0 0 0 0	(e) Estimated amount of other compensation 0 0 0 0 0
Check if the organization used Schedule O to respond to the organization	Applotes fist each ont to any question of the any question of Average arours per week devoted to position 2.50 2.50 2.50 2.50 2.50 2.50 2.50	(c) Reportable compensation (Forms W-2/1099-MISC) (if not paid, enter -0-)	(d) Health ben contributions to ei benefit plans, deferred comper	effits, mployee and nsation 0 0 0 0	(e) Estimated amount of other compensation 0 0 0 0 0
Check if the organization used Schedule O to respond to the organization	Applotes fist each ont to any question of the any question of Average arours per week devoted to position 2.50 2.50 2.50 2.50 2.50 2.50 2.50	(c) Reportable compensation (Forms W-2/1099-MISC) (if not paid, enter -0-)	(d) Health ben contributions to ei benefit plans, deferred comper	effits, mployee and nsation 0 0 0 0	(e) Estimated amount of other compensation 0 0 0 0 0

to cand	idates for public office? If "Yes," complete Schedule	C, Part I					100
Part VI	Section 501(c)(3) organizations only All section 501(c)(3) organizations must ans 50 and 51. Check if the organization used Schedule O to	wer questions 47	49b and 52, and co				
47 Did the	organization engage in lobbying activities or have a	section 501(h) elec	tion in effect during the t	av		Yes	N
year? If	"Yes," complete Schedule C, Part II				47		X
	Secure a coulou as acsoubled in section 11 O(D)(1	nammen res co	miniere Schedule E		1 40		X
voa Diu lile	organization make any transfers to an exempt non-c was the related organization a section 527 organiza	haritable related or	ganization?	*****************	498		X
50 Comple	te this table for the organization's five highest compe	ensated employees	(other than officers, dies		491	<u> </u>	
employe	ees) who each received more than \$100,000 of comp	pensation from the	organization of there is r	ciors, trustees, and key			
9	(a) Name and title of each employee	(b) Average hours per week devoted to position	(c) Reportable compensation (Forms W-2/1099-MISC)	(d) Health benefits, contributions to employee benefit plans, and	(e) Estimate		
NONE				deferred compensation			
							{
							-
(*			1			• • • • • • • • • • • • • • • • • • •	<u></u>
			R				
f Total nu	mber of other employees paid over \$100,000		·O·	· · · · · · · · · · · · · · · · · · ·			
	O of compensation from the organization. If there is no (a) Name and business address of each independent control	.67	(b) Type	of service	(c) Compe	nsation	
NONE		<u></u>					

** *** * **** *** ***		**********					
	(3 česa saurona sera en		1				
	ACCOUNT OF THE PROPERTY OF THE						
	nber of other independent contractors each receiving		>		•		
52 Did the o	rganization complete Schedule A? Note: All section of Schedule A	501(c)(3) organiza		>	X Yes	. П	No
Did the complete	rganization complete Schedule A? Note: All section	501(c)(3) organiza	nodulos and statements	id to the best of my knowled knowledge.	X Yes	ef, it is	No
Did the complete complete Juder penalties rue, correct, and	rganization complete Schedule A? Note: All section and Schedule A of perjury, I declare that I have examined this return, includit complete. Declaration of preparer (other than officer) is bath	501(c)(3) organiza	nedules and statements, ar n of which preparer has any	knowledge.	X Yes	of, it is	No
Did the complete comp	rganization complete Schedule A? Note: All section and Schedule A of perjury, I declare that I have examined this return, includit complete. Declaration of preparer (other than officer) is basis	501(c)(3) organiza	nodulos and statements	knowledge.	X Yes	of, it is	No
Did the complete Complete Under penalties rue, correct, and Sign	rganization complete Schedule A? Note: All section and Schedule A of perjury, I declare that I have examined this return, including complete. Declaration of preparer (other than officer) is be Signature of officer SHIELA BOURQUE Type or print name and title	501(c)(3) organiza	nedules and statements, ar n of which preparer has any Date	r knowledge.	dge and belie	ef, it is	No
Did the complete complete penalties rue, correct, and lere	rganization complete Schedule A? Note: All section and Schedule A of perjury, I declare that I have examined this return, including complete. Declaration of preparer (other than officer) is based of the section of preparer (other than officer) is based of the section of preparer (other than officer) is based of the section of preparer (other than officer) is based of the section of preparer (other than officer) is based of the section of preparer (other than officer) is based of the section of the section of preparer (other than officer) is based of the section of the s	501(c)(3) organizating accompanying science on all information	nedules and statements, are not which preparer has any Date PRESIDEN	T Date Check	dge and belie	ef, it is	
52 Did the complete complete rue, correct, and lere	rganization complete Schedule A? Note: All section and Schedule A of perjury, I declare that I have examined this return, including complete. Declaration of preparer (other than officer) is be Signature of officer SHIELA BOURQUE Type or print name and title	501(c)(3) organizating accompanying science on all information	nedules and statements, are not which preparer has any Date PRESIDEN	T Date Check 11/15/17	dge and belie	of, it is	0
Did the complete complete rue, correct, and lere	rganization complete Schedule A? Note: All section and Schedule A of perjury, I declare that I have examined this return, including complete. Declaration of preparer (other than officer) is bath as a signature of officer SHIELA BOURQUE Type or print name and title nt/Type preparer's name BITHA C. SWANSON, CPA m's name THE SWANSON GROUP m's address 838 MAIN STREET	501(c)(3) organization accompanying science on all information are significant.	nedules and statements, are not which preparer has any Date PRESIDEN	Date Check 11/15/17 Firm's EIN	if PTIN POIL	136950 7400	° 01
Did the complete complete rue, correct, and lere Paid Preparer Jse Only Fire	rganization complete Schedule A? Note: All section and Schedule A of perjury, I declare that I have examined this return, including complete. Declaration of preparer (other than officer) is bath as a signature of officer SHIELA BOURQUE Type or print name and title nt/Type preparer's name BITHA C. SWANSON, CPA m's name THE SWANSON GROUP m's address 838 MAIN STREET	501(c)(3) organizating accompanying science on all information of the control of	nedules and statements, are not which preparer has any Date PRESIDEN	Date Check 11/15/17 Firm's EIN	dge and belie	136950 7400	o 01

November 15, 2017

Raymond Town Manager

401 Webbs Mills Road

Raymond, Maine 04071

Dear Don;

The Historical Society requests that the town of Raymond again budget \$1800 for the operational support of the society and museum for the year 2017.

The Raymond Casco Historical Society is a charitable, educational and non-profit organization that devotes its resources to the collection, preservation and

interpretation of materials documenting the history of the towns of Raymond and Casco.

We sincerely thank the town for our past support and we need the help to keep this all volunteer organization functioning.

Pamela W. Grant

RCHS

PO Box 1055 Raymond, Me. 04071



To: Don Willard, Cathy Ricker, Members of the Select Board and the Budget Committee

Raymond Waterways Protective Association hereby applies to the Town of Raymond for a grant of \$17,000 for the 2018-19 budget year. This 15% *decrease* in request is due to our expectation of changes in our main programs for the summer of 2018.

Milfoil Removal Program

In 2017, a generous donation from a private party helped us to purchase a new outboard motor for the RWPA DASH boat; this has decreased our cost for maintenance and increased the efficiency of the DASH crew, as they have had to spend less non-productive time dealing with equipment problems.

Our success in bringing three areas of Sebago Lake to "maintenance" status will allow us to concentrate on the areas that still need most attention (the Bayview canals and the upper Jordan River.) The crew will be able to concentrate on those areas and spend less time visiting the other work sites. For 2018, our major expense, apart from labor costs, will be for burlap to control the milfoil growth in the one remaining large dense patch of growth in the Jordan River.

Beginning in mid-2017, RWPA has been donating our harvested milfoil to Pearson Farm in Windham for composting, relieving Raymond's Public Works dept. of the need to collect the waste and deposit it in the Town pit.

Courtesy Boat Inspection Program

While we expect to expand the CBI program in 2018, with some partial weekday coverage at the Crescent Lake ramp and some experimental weekday coverage at the Route 302 ramp, we are also working with some of the individual lake associations to increase their financial and in-kind contributions to the CBI program, so we expect to be able to continue and grow the program with little if any additional expense to RWPA.

Other Programs

In 2018 and beyond, we hope to expand our support of Raymond's individual lake associations, to help with water testing and erosion control, and do more to support public education on watershed stewardship topics, as well as provide access to supplies and expert advice for watershed protection.

Hawthorne Community Association

P.O. Box 185, So. Casco, ME 04077 www.hawthorneassoc.com



December 24, 2017

Budget / Finance Committee

401 Webbs Mills Rd Raymond, ME 04071

Dear Committee Members,

<u>Introduction/Purpose</u>: This is a follow-on request for the \$1,000 stipend that the Town of Raymond granted to the Hawthorne Community Association beginning in 2017. We intend to make this request annually or until further notice.

<u>Current Status</u>: I have updated charts on the next page showing our financial picture for the past 4 years. One can clearly see the important impact that the town donation had in 2017, helping reverse a trend toward declines in our treasury for the previous two years. It also helped that we did not have a major expense such as painting this year, but we cannot count on such luck every year and would prefer to build a reserve for the repair needs that are sure to come. We experienced some gain in membership and other donations, but not nearly enough to offset the trend of generally declining donations in recent years.

We therefore ask that the Finance/Budget Committee again include our request for \$1,000 in the 2018 budget.

On behalf of the Hawthorne membership, accept my sincere thanks for this much needed and appreciated support, 100% of which goes directly to operation and maintenance of the Hawthorne House.

Sincerely,

John Manoush, Secretary and Historian

207-655-7660 or jmanoush@twc.com

<u>Addendum – Financial Information</u>

Income and Expenses – 3 years plus 2017 YTD as of 12/5/17

Income	2014	<u>2015</u>	<u>2016</u>	2017 ytd
Dues	832	630	605	775
Donations (not including town)	1905	630	665	1075
Strawberry Festival	56	126	67	325
	140	110	100	145
Town of Raymond support	-	-	-	1000
Total Income	2933	1496	1437	3320
<u>Expenses</u>	<u>2014</u>	<u>2015</u>	<u>2016</u>	2017 ytd
Liability Insurance	400	400	400	400
IRS Filing Federal (One Time Fee)	0	400	0	0
Maine Tax Filing (State)	35	35	35	35
PO Box	58	58	58	58
Lawn Care	240	240	240	240
CMP	289	660	624	524
Misc. Upkeep *	880	793	2209	850
Total Expenses	1902	2586	3566	2107
Net (Income less Expenses)	1031	-1090	-2129	1213

<u>Notes</u>: Misc. upkeep expenses include heating oil (purchased every 3-4 years), painting the house and pumping the septic.

Cash on hand as of 12/5/17 is \$3,765.

cc: Don Willard, Town Manager

Agency Submissions not included in Budget

Health Equity Alliance

GPCOG

American Red Cross

Southern Maine Agency on Aging

Maine Public

Greater Bridgton Lakes Region Chamber of Commerce

December 28, 2017

Town of Raymond Raymond, ME 04357

To Whom It May Concern:

I'm writing to request a financial contribution of \$500 from the Town of Raymond support the work of the Health Equity Alliance (HEAL). Formerly known as the Down East AIDS Network, HEAL is a public health agency serving clients in 14 out of 16 Maine counties. We would be honored to have your support in offering services to the Raymond community.

HEAL strives to create a world where all identities are celebrated and health disparities are nonexistent. By facilitating collaboration, education, and advocacy, we empower some of Maine's most marginalized communities to improve their health and well being and affect cultural change. In addition to being the second largest AIDS Service Organization in the state, serving HIV positive clients throughout northern, downeast and central Maine, we provide free HIV and HCV testing, sexual health education, harm reduction services for people who use drugs, training and advocacy to support positive health outcomes in the LGBTQ+ community, and a community food pantry. None of our work would be possible without the generous support of community members and municipalities like yours.

The following services will be provided to Raymond residents in the coming year through the Health Equity Alliance's Case Management Team and Community Outreach Coordinators:

- Free, confidential HIV and HCV Testing
- Distribution of safer sex supplies
- Sexual health/risk reduction counseling
- Medical case management for people living with HIV/AIDS
- Free/sliding scale mental health counseling
- Syringe exchange
- Naloxone distribution

• Trainings for healthcare providers, community organizations and schools (Topics include LGBTQ+ Cultural Competency, Trans Cultural Competency, Harm Reduction, Sex Positive Approach to HIV, Comprehensive Sex Education)

During 2017, HEAL staff performed over 250 free HIV tests to citizens in high risks categories, hosted 30 cultural competency trainings reaching hundreds of providers, community organizers, and educators, provided technical support to organizations such as Maine Transgender Network (MTN) and Voices Heard (A group for people living with HIV). We are requesting support from the town of Raymond to help us expand our efforts in Cumberland county in 2018.

Please don't hesitate to reach out with questions or for more details about the services we provide. We look forward to hearing from you!

In community,

Andrea Littlefield

On alca Cone pied

Director of Development and Communications
Health Equity Alliance

106 Pine St. Bangor, ME 04401

Tel. (207) 990-3626

Mobile. (207) 570-0664

_		2017 Budget	2018 Budget
Income		204.422	1.12.000
	Federal	204,132	143,000
	State Foundation (Other	138,084	138,000
	Foundation/Other FFS	493,993	407,201
	-	339,024	465,162
	Fundraising Revenue Other Income	_	146,341 219,000
	6090 · Interest Revenue	_	219,000
Total In		1,303,765	1,518,704
Expense		1,303,703	1,310,704
zapense	6210 · Wages	657,300	803,111
	6230 · Fringe	236,748	219,750
	6360 · Mat & Supplies - General	106,788	120,740
	6365 · Equip/Furniture	3,492	8,500
	Promotional Materials	1,248	5,550
	Travel	30,216	32,276
	Professional Development	6,264	6,900
	Adv. & Publicity	3,768	8,500
	Cell Phone		7,800
	Postage/Mailing	1,260	900
	Meetings	6,864	7,320
	Medical Financial Assistance	50,628	46,125
	Other Financial Assistance		6,300
	Scholarships	3,708	1,500
	•		
	Sponsor/Table Fees		7,600
	Conferences	27,900	19,500
	Incentives/Stipends	996	1,000
	Consultants	14,940	6,340
	Contracts	6,000	20,917
	Occupancy	61,404	96,400
	Utlities	29,592	32,407
	Insurance	8,604	9,000
	Maintenance/Facilities	12,000	12,000
	Memberships	984	1,019
	Professional Services	12,540	19,299
	Fundraising expenses		2 222
	Pride	40.206	3,900
	Awards Dinner	10,296	5,112
	Acquisition	5,304	1,725
	Annual Appeal		1,090
	Keep Calm TBD 1		1,120 1,770
	TBD 2		1,770
	Interest Expense		1,770
	6670 · Bank Charges		- -
	Misc. Expenses - Other		600
Total Ex	-	1,298,844	1,517,840
Net Income	. .	4,921	864
		.,321	



January 12, 2018

Re: The value of GPCOG membership to Raymond

Dear Raymond Select Board;

As we look back on 2017 I want to thank you for Raymond's membership in the Greater Portland Council of Governments. We deeply appreciate your continuing engagement with GPCOG, and we plan on making your membership even more valuable in 2018.

How does your GPCOG membership create value for Raymond? For a start take a look at your savings just from our cooperative purchasing program for road salt:

- Your 2016-17 saving from our road salt cooperative purchasing program was \$7,292. Deducting your FY 2017 dues your community netted a savings of \$2,856.
- In 2018, assuming the same salt savings, your net saving after the 2018 dues increase still will be \$194.

And that doesn't include the \$24,000 GPCOG spent administering the road salt bid – you saved additional thousands of dollars in administrative costs because we did the work for you. And of course GPCOG offers ten different co-operative purchasing programs – the more you use our co-op, the more you save.

GPCOG's value to Raymond doesn't end there. In conjunction with PACTS we put over \$20,000,000 a year in federal transportation and transit funding to work all across our region, benefiting every one of our members.

Our land use and energy expertise are hard at work in every municipality we serve, supporting comprehensive planning, regional transit expansion and electric vehicle use, just to name a few of the ways we create value for our members.

And our educational programming makes timely information available to municipal leaders – for example our recent programs on legalized marijuana

and the opiate crisis helped officials across the region understand their options for effective response.

In 2018 we plan on doing even more. Our newest initiative is the establishment of a Regional Voice Committee, making sure your community is heard when state and federal decisions are being made, and that your voice matters. Our dues increase will support this critical work, but as you can see, Raymond will still come out ahead on the bottom line.

Thank you again for the opportunity to serve Raymond as a member of GPCOG. With your continuing support we will deliver even greater value to you in 2018, and beyond.

Very truly yours

Kristina Egan Executive Director

cc: Don Willard



Invoice

1/12/18
ATTN: Donald Willard
401 Webbs Mills Road Raymond, ME 04071
Invoice# 6780
Description: Annual Membership dues for FY 19 – For period 7/1/18 – 6/30/19
Total Amount Due: <u>\$7,098</u>
Approved by Date1/12/18



www.MaineRedCross.org

Serving *every* community in Maine Offices located:

Regional Headquarters Southern Maine

2401 Congress Street Portland, ME 04102 Tel (207) 874-1192 Fax (207) 874-1976

Central & Mid Coast Maine

16 Community Way Topsham, ME 04086 Tel (207) 729-6779 Fax (207) 729-2738

475 Pleasant St., Suite 25 Lewiston, ME 04240 Tel (207) 795-4004 Fax (207) 795-4037

Red Cross / Knox County EMA 301 Park Street Rockland, ME 04841 Tel: (207) 729-6779 x407 Fax: (207) 729-2738

Northern & Eastern Maine 145 Exchange St., Suite 1 Bangor, ME 04401 Tel (207) 941-2903 Fax (207) 941-2906

7 Hatch Drive, Suite 250 Caribou, ME 04736 Tel (207) 493-4620 Fax (207) 493-4869 Provide Immediate Assistance to Families in Raymond

The American Red Cross responds to nearly 70,000 disasters each year, and the vast majority of those are home fires. We work in communities across Maine to prepare for, prevent and respond to natural and man-made disasters and help families to recover.

The Red Cross is committed to meet the emergency needs of each and every family in Raymond. The Red Cross is there to help and last year, we served 132 people from across Cumberland County. In FY2017, the Red Cross responded to the emergency needs of 1025 people from 447 families in Maine!

The American Red Cross respectfully requests a municipal allocation in the amount of \$500 from the residents of Raymond for the coming year. This money will be put to use locally, right here in Maine to support individuals and families following a disaster.

Within minutes of learning about a home fire, local Red Cross volunteers are on the scene providing care and comfort to those affected. One way we help is by ensuring that their immediate needs, such as food and shelter, are met. We do this by providing families with client assistance cards, which they use to purchase essential items that were lost in the fire. This card often represents the first step in recovery following a home fire, but we need your continued support to offer these vital financial resources to your neighbors.

All Red Cross disaster relief is provided free of charge to individuals and families. The American Red Cross is not a government agency. Though our services are congressionally mandated, the American Red Cross relies on voluntary contributions from individuals, companies, municipalities and charitable organizations to deliver on our mission to alleviate human suffering.

The Red Cross is counting on the people of Raymond because we must be there 24 hours a day to answer the call. With the support of neighbors like you, Red Cross will always be ready.

Warm regards,

Caroline King
Executive Director
207-272-9561

Caroline.King3@redcross.org

Caroline King

crossnotes



A publication of the American Red Cross of Maine

Fall 2017

Another life saved thanks to you

In the event of a house fire, a working smoke alarm can be the difference between life and death. Just ask Miriam Martinez.

Like most of her fellow tenants, Miriam was sound asleep when a fire broke out early on a Saturday morning at her apartment complex.

Thankfully, she was awakened by a smoke alarm that had been installed by American Red Cross volunteers just three weeks earlier. "I'm grateful for the Red Cross. They came immediately."

-Miriam Martinez

"It all happened so fast," Miriam says. "I'm grateful for the Red Cross. They came immediately."

In addition to comfort and hope, the Red Cross provided food, clothing and support for 17 tenants including Miriam after the fire. Volunteers also provided some residents with temporary housing.

How your gifts make a difference

Experts estimate that a person has as little as two minutes to safely escape from a burning home, and working smoke alarms can cut the risk of dying in a house fire in half.

Thanks to your support, the American Red Cross Home Fire Campaign is able to install free smoke alarms as well as provide critical fire preparedness education that can help save the lives of more people like Miriam.





Pictured: Miriam Martinez and her family. Your gifts support programs like the American Red Cross Home Fire Campaign, which helped save the lives of Miriam and her neighbors.





On a Personal Note

Patricia Murtagh Regional CEO

September is National Preparedness Month—a time to remind ourselves that home fires and other emergencies can strike anytime and that preparedness is the best defense.

Thanks to caring friends like you, the Red Cross is ready to respond swiftly to provide comfort, hope and care to people in crisis here in Maine and around the country.

Your gifts also help provide lifesaving programs like our Home Fire Campaign, blood donation drives, CPR classes and much more.

The inspiring stories in this issue of Crossnotes—and thousands more stories every day—are made possible because of our generous supporters.

Thank you for enabling us to carry out our mission of helping people prevent, prepare for and respond to emergencies every single day.

Sincerely,

Patricia Murtagh

Regional Chief Executive Officer

Patricia Murtagh-

American Red Cross

Maine

Bystander's CPR training saves a life in Maine

To Stewart Graham, his Red Cross CPR class was just a prerequisite for another course—until it helped him save a stranger's life.

Stewart's training made all the difference for Tom Bradley on March 20. That's when Tom collapsed from an arrhythmia at the YMCA in Portland.



Thanks to Stewart's CPR, Tom made a full recovery, even climbing the Acropolis with his wife, Phyllis Cohn.

Tom's eyes were open but he didn't respond to Stewart. When he stopped breathing, Stewart started performing chest compressions.

Stewart kept his arms rigid as he repeatedly pressed down forcefully. He could hear breath going in and out of Tom and the cracking of ribs.

Stewart kept at it for about 10 to 12 minutes, with a lifeguard giving Tom the rescue breaths, until first responders arrived.

Tom's fate—and even his name remained unknown to Stewart initially. He was elated when

he learned through the YMCA that Tom had survived. They visited in the hospital and have spent time together since then.

After his hospitalization and surgery, Tom soon returned to his job at the Maine Attorney General's Office on a part-time basis. He is feeling better every day. "If it wasn't for the CPR, I'd be dead," Tom says. "If it hadn't been for the good CPR, if I were here, it wouldn't be without brain damage."

Stewart no longer thinks of his CPR class as a "mundane" requirement. "It quickly became apparent that this was affecting many, many people's lives," he says.

Here is how your support makes a difference



Supported 800 shelters with over 207,000 overnight stays



Delivered over 4,100,000 meals and snacks



Volunteer makes Mainers safer through

home fire preparedness

A smoke alarm made the difference for Ron Springel's own home. Now, he helps Mainers prepare for home fires.

The fire in Ron's home was nearly 20 years ago, but the details remain vivid.

Ron and his wife were watching a movie on TV downstairs as the children slept upstairs. The smoke alarm in the master bedroom started sounding at 10 p.m.

A burning candle had been forgotten in a bathroom and set a wall on fire. Ron was able to extinguish it before it spread, thanks to the smoke alarm the family had put in. It wasn't one that came with their home.

"It's been an amazing opportunity to both provide a service to the community and work with dedicated individuals—the vast majority volunteers."

—Ron Springel

"Without that extra smoke alarm, the house would have suffered major damage," Ron says.

Ron, who has served in a number of roles with the Red Cross, is now the program manager for the Home Fire Campaign in Maine. The campaign installs free smoke alarms in people's homes and



Ron knows firsthand how smoke alarms can make all the difference. He now helps Mainers prepare for home fires.

educates them about fire safety, such as the need for escape plans.

Since the November 2014 launch, more than 8,000 alarms have been installed in Maine, making more than 2,000 families safer. This fall, another 1,000 alarms will be installed in the state as part of *Sound the Alarm*, a home fire safety and smoke alarm install event.

"It's been an amazing opportunity," Ron says, "to both provide a service to the community and work with dedicated individuals—the vast majority volunteers." He adds that there are lots of ways to help the campaign, even if you've never picked up a drill before.



Your support makes a difference for our troops

Each year, your gifts help provide more than 369,000 emergency services to members of the military, veterans and civilians.

It is thanks to your generosity that the American Red Cross can continue its commitment to help members of our military, veterans and their families prepare for, cope with and respond to the challenges of service.

Maine girl thanks Red Cross blood donors

Diagnosed with stage 4, high-risk neuroblastoma in July 2015, Kinzie Frey of Auburn relied on the generosity of blood donors to fight her cancer.

Kinzie, now 8, received 46 red blood cell transfusions and 72 platelet transfusions. She underwent aggressive treatment, a procedure to remove some stem cells for later transplant and complications from the transplant.

Throughout it all, Kinzie never stopped spreading positive energy. During tougher rounds of chemo, she spent hours making handmade cards for patients on the pediatric and adult oncology floor. "You will get better soon," she wrote. "Have a good day and night."

"If it weren't for the generosity of blood donors, Kinzie wouldn't be here with us today."

—Holly Bosse



With the help of blood transfusions, Kinzie is a cancer survivor.

Kinzie is officially done with treatment.


Her mom, Holly Bosse, says, "If it weren't for the generosity of blood donors, Kinzie wouldn't be here with us today. Those blood donations aren't only a gift to Kinzie but to our family, friends and supporters."

The Red Cross needs more blood and platelet donors.

There is always a need—whether to help people battling cancer like Kinzie or as a lifesaving measure for those who suffer severe injuries in an accident or emergency. If you'd like to give or learn more about blood or platelet services, please visit redcross.org/give-blood

Thank you for sharing your stories with us!

To share your story, please include it in the enclosed envelope.











January 23, 2018

Mr. Don Willard Town Manager Town of Raymond 401 Webbs Mills Road Raymong, ME 04071

Dear Mr. Willard

Enclosed is a formal request to the Town of Raymond for its support of the Southern Maine Agency on Aging (SMAA) for the upcoming Fiscal Year.

Each year, SMAA serves a staggering 20,000+ individuals in southern Maine through homedelivered and congregate meal programs, information and referral assistance, options counseling, family caregiver support programs, Adult Day Centers for individuals with dementia, evidence-based classes to help people reduce their risk of falls and better manage chronic conditions, and so much more.

Founded in 1973, SMAA has a longstanding history of being the most visible and trusted source of objective information for successful aging in the state of Maine. A corps of 500+ volunteers supports SMAA in proving a high level of service and helps further collaborative efforts with other organizations throughout southern Maine.

A gift from the Town of \$1,000 would provide critical support to help serve older adults, adults with disabilities, and caregivers living in the Raymond community.

The attached proposal outlines the many services provided to Raymond residents last year and discusses the growing need for elder services in the community during these troubling times of financial uncertainty and doubt.

Thank you for your consideration of this request. If you have any questions regarding the enclosed proposal, please feel free to contact me directly at 207-396-6591.

Sincerely,

Liz Thompson

Grant Writer and Donor Relations Specialist

mabelt Hough



FISCAL YEAR 2018-2019 REQUEST FOR FUNDING TO: Town of Raymond

FROM: Southern Maine Agency on Aging

DATE: January 23, 2018

\$1,000

93

VALUE OF SERVICES: \$27,063

The Southern Maine Agency on Aging - What do we do?

Since its founding in 1973, the Southern Maine Agency on Aging (SMAA) has provided residents of York and Cumberland counties of Maine with resources and assistance to address the issues and concerns of aging. The Agency staff of 100 and corps of 500+ volunteers serve more than 20,000 people each year. SMAA's many programs and services are designed to help meet our mission of improving the quality of life of older adults, adults with disabilities and the people who care for them.

Older and disabled adults and their caregivers benefit from how the Agency addresses: hunger and nutritional health, economic challenges, care management issues, long-term care planning, health challenges, caregiving challenges, and financial fraud and exploitation of the elderly.

Adapting to Changing Fiscal Realities

SMAA will continue to face many challenges as we embark on the 2018 fiscal year. **Federal funding levels for SMAA programs were the same in 2017 as they were in 2006.** Agency staff continue to prepare for multiple scenarios as we wait for the 2018 federal budget to be finalized.

SMAA has adjusted/reduced staffing numbers to respond to funding restraints, which will impact the volume of services we are able to provide in the upcoming year. Reduced staff will mean fewer Medicare Open Enrollment sites where we offer one-on-one counseling, as well as fewer "Welcome to Medicare" seminars. We also anticipate serving 20,000-30,000 fewer meals, resulting in waiting lists for home-delivered meals for the first time in the Agency's history.

Although access to some services will be reduced, and waiting times for other programs could increase, **ALL** of SMAA's programs will continue to be available to Raymond and southern Maine residents in the upcoming year.

How do we serve Raymond Residents?

Last year, 93 Raymond residents received support and assistance from SMAA valued at \$27,063.

- 63 Raymond residents received assistance through the Agency's Information and Resources program
- staffed by 16 social workers who work with seniors and their families by phone or in-person to provide information and support, and to increase access to available benefits;
- 11 Raymond resident received guidance, participated in classes and/or support groups to help better understand and manage their caregiving role through the Family Caregiver Support Programs;
- **39** residents received Medicare and other insurance counseling. In addition to helping choose the best coverage for each individual, Agency volunteers assisted in saving participants hundreds and often thousands of dollars on yearly insurance and prescription costs;
- 3 residents participated in SMAA's Community Café and/or "As You Like It" congregate dining programs where they received 7 affordable and nutritious meals, and socialized, helping to reduce their risk of isolation and loneliness;
- 8 residents received 48 monthly allotments of 30 pounds of shelf-stable food through the Commodity Supplemental Food Program;
- and **5** Raymond residents, who are temporarily or permanently homebound and could not shop for or prepare meals on their own, received **529** home-delivered meals, safety checks, and vital socialization through the Meals on Wheels program.

By investing in these programs, Raymond is investing in the economic well-being of the Town, and the social and physical well-being of its residents. We know that the cost of providing Meals on Wheels to a homebound older adult for an entire YEAR is LESS than the cost of that individual spending ONE DAY in the hospital. Home-delivered meals enable people of all income levels to remain living in their homes, and out of hospitals and institutionalization.

SMAA staff are connecting with Raymond residents in their homes, in-person and over to phone and increasing their access to: evidence-based programs proven to save on healthcare costs associated with reduction in falls and better self-management of chronic conditions; one-on-one assistance to help seniors experience less overdraft fees and financial errors, and to protect against financial exploitation; and benefits screenings to help connect seniors to available services and resources in the community.

Many Raymond seniors have worked hard their whole lives, and even put money aside for retirement. Now, like countless older Mainers, many are struggling, living on low, fixed incomes with growing health concerns and dwindling support systems.

More than 18,000 Mainers turn 65 each year. This trend will continue exposing Maine's inadequate transportation, housing, caregiver, and healthcare systems and highlight the growing need for supportive services like SMAA's that help older and disabled adults live healthy, safe, and happy lives.

A gift of \$1,000 from the Town of Raymond this year would help to maintain SMAA's vital services, ensuring the basic human needs of older Raymond residents are met. Your support will help older adults like Mary:

After a broken hip and ongoing chemotherapy, medical expenses depleted Mary's nest egg. She also fell victim to financial abuse at the hand of her grandson, and now lives only on a small, monthly social security check. Her injuries left her extremely frail, and she can no longer drive or climb the stairs in her house.

Mary receives Meals on Wheels deliveries twice a week, every week, because she has a difficult time getting to the grocery store. She appreciates the regular check-ins as she has been neglected by immediate family and has few friends in the area. Last year, Mary's Meals on Wheels delivery driver found her on the floor after she had fallen. The volunteer driver called an ambulance and Mary was brought to the hospital for examination.

Twice a month Mary gets a visit from a Money Minders volunteer who helps her monitor her bank statements, ensures she pays her medical and other bills on time and correctly, and helps guard against further financial exploitation. Once a year Mary schedules a one-on-one appointment with a SMAA Health Insurance Specialist. Last year during this appointment, a volunteer helped her save more than \$750 in yearly prescription costs just by switching pharmacies and to a generic brand of her medication.

Mary's is not a unique story. SMAA Resource Specialists assist in thousands of cases just like this, including dozens of Raymond residents, each year. As the needs of older adults become more complex, SMAA relies on the generosity of friends like the Town of Raymond to preserve and provide critical services for our Maine seniors.

THANK YOU FOR YOUR CONSIDERATION OF THIS REQUEST. PLEASE CONTACT LIZ THOMPSON, GRANT WRITER AND DONOR RELATIONS SPECIALIST AT 207-396-6591 WITH ANY QUESTIONS.



December 1, 2017

Mr. Don Willard Town of Raymond 401 Webbs Mills Road Raymond, ME 04071

Dear Mr. Willard,

I am writing today to request support from your community in the amount of \$100 for Maine Public in 2018.

Maine Public remains committed to better serve, inform and entertain communities like yours across Maine. We focus on Maine stories and Maine people and are well aware that access to quality programs and information should have few barriers to individuals and families no matter where they reside in our state.

To that end, we continue to provide Maine Public Television, our primary television channel, Create, World, and our newest channel, PBS Kids. On this new station children and parents across Maine now have access to and enjoy the safe and instructive content that PBS provides through its children's programming.

Access is also a theme of our radio services. We now have two, Maine Public Radio and Maine Public Classical, that serve the state. In the case of Maine Public Classical, we have carefully built an entirely new network with six transmitters currently in the fold. The most recent station went live this November on the mid-coast, with a strong radio signal dedicated to classical music, jazz, and opera.

We remain focused on offering more in-depth coverage of events and issues in Maine, and exploring how national and international events might affect our state. Our reporters cover the entire state and their work is heard throughout the day on Maine Public Radio and on our website. Our afternoon call-in news show, *Maine Calling*, continues to grow a dedicated audience as it touches on issues that affect all Mainers. And we continue to develop new programs that we think your community will enjoy. We are currently taping a new season of our television scholastic game show, *High School Quiz Show: Maine*, where students will compete in a battle of wits and knowledge.

All of our work is only possible through support from communities like Raymond. We thank you for considering our request this year.

Sincerely.

Meagan Cloutier

Community Grants Program

Man Coutur

MPBN	Budget
FY 2018 Operating Budget	FY2018
DEVENUES.	
REVENUES	
Development	
Membership - TV	1,347,000
Membership - Radio	1,840,600
Membership - Both	1,895,000
subtotal membership	5,082,600
Matching Gifts TV	2,000
Matching Gifts Radio	4,000
Matching Gifts Both	12,000
subtotal matching	
Underwriting TV	460,000
Underwriting Radio	1,752,000
Underwriting Multi-Media	162,000
Web Sponsorhip	65,000
Magazine Advertising	35,000
subtotal underwriting	2,474,000
•	2,37,4,000
Major Gifts Unrestricted Annual Fund	1,220,400
Major Gifts Unrestricted Non-Recurring	125,000
Major Gifts Restricted Individual	100
Foundation Support Restricted	100
Foundation Support Unrestricted	40,000
subtotal major gifts	1,385,600
Towns	11,000
Car Talk Affiliate	200,000
Community Events	5,000
Subtotal - Development	9,176,200
Marketing	
State Appropriation	600
Corp. Public broadcasting	1,500,000
In-Kind CS Trade	1,784,000
Other / Rental / miscell.	30,510 461,300
Total Revenues	12,952,610
3 3 4 1 1 3 1 3 1 3 1 3 1 3 1 3 1 3 1 3	12,932,010
EXPENSE	
Salaries/ Wages	5,644,815
Taxes/Benefits	1,622,320
Administration	590,700
Radio	1,243,698
Television	1,188,488
Technology & Operations	1,259,003
Development	875,030
Marketing & Communications	122,100
Digital Services General institutional	100,000
Subtotal - Expenditures	102,000
oubtotal - Experiurures	12,748,154
Total expenditures	12,748,154
Excess of Revenues over expenses	204,456



101 Portland Road Bridgton, ME 04009 (207) 647-3472 FAX: (207) 647-8372

www.mainelakeschamber.com officemanager@mainelakeschamber.com

November 28, 2017

Mr. Don Willard Town of Raymond 401 Webbs Mills Rd. Raymond, ME 04071

Dear Don,

The Greater Bridgton Lakes Region Chamber of Commerce would like to graciously request that the Town of Raymond become a Chamber supporter for the upcoming fiscal year for the municipal rate of \$250. We advocate on behalf of the business community, and we act as a welcoming committee to help promote, develop and maintain a pro-business community.

Your support as a business leader is a form of business networking, and indicates a respect for our organization of businesses whose goal is to further the interests in our region.

Our website shows each of the towns we service with a link to each town's website, including Raymond. On the homepage is a slider of beautiful photos of the area, including some of Raymond.

Our yearly Area Guide also promotes our region as a year round visitor's destination with beautiful photographs that highlight each of our towns and our chamber businesses. We print and distribute 25,000 books all up and down the 302 corridor, as well as along the coast of Maine.

Support from our member towns is an investment and extremely important to stabilize our ability to promote our towns and we sincerely hope that the Town of Raymond will continue its support by granting our request.

Sincerely,

Sue Mercer, Executive Director

Serving the Towns of: Bridgton Brownfield Casco Denmark Fryeburg Harrison Lovell Naples Raymond Sebago Stow Sweden Waterford